

TABLE OF CONTENTS

DEFINITIONS	1
QUICK LOOK	
General Information	2
Economic Loss /County	3
Holiday Crash Statistics	4
Fatal Crash Count by County - Map	5
GENERAL CRASH INFORMATION	
Crash Counts by County & Month	6
Collision Type Crashes 2010 to 2014	7
PEOPLE INVOLVED INFORMATION	
Drivers Involved in Fatal, Injury and PDO Crashes by Age & Gender	8
Occupants with Seat Belt Usage by County	9-10
Pedestrian Crashes	11
Pedacyclists (Bicyclists) Crashes	12
THE ENVIRONMENT	
Road Surface & Road Condition by Crash Severity	13
Weather Conditions & Lighting Conditions by Crash Severity	14
VEHICLES	
Vehicle Types by Crash Severity	15
Contributing Circumstances by Crash Severity	16
WYOMING COMMUNITIES	
City/Town Crashes by Crash Severity	17-18
Manner of Collision by Intersection Type Crashes	19
ALCOHOL INVOLVED CRASHES	
Alcohol Involved Crashes 2010 to 2014	20
2010 to 2014 Alcohol Involved Drivers Age Group by Crash Severity	21-22
Fatal Crashes	
Alcohol Involved Fatal Crashes by County / City	23
Alcohol Involved Fatal Crashes by Vehicle Type, Estimated Speed, Age & Gender	24
Injury Crashes	
Alcohol Involved Injury Crashes by County / City	25
Alcohol Involved Injury Crashes by Vehicle Type, Estimated Speed, Age & Gender	r 26
PDO Crashes	
Alcohol Involved PDO Crashes by County / City	27
Alcohol Involved PDO Crashes by BAC Results, Crash Severity & Age Group	28-29

DRIVERS AGE 14 -20	
Young Driver Crashes with Fatal, Injury and PDO by Gender and Age	30
TRUCKS, SCHOOL BUSES & MOTORCYCLES	
Trucks	
2010 to 2014 Med. & Heavy Trucks by Crash Severity and Highway System Type	31
School Buses	
2008 to 2014 Number of School Bus Crashes and Injured Charts	32
School Bus Crash Severity by County and Collision Type by Crash Severity	33
Motorcycles	
2008 to 2014 Number of Motorcycle Crashes and Injured Charts	34
Motorcycle Crash Severity by County and Collision Type by Crash Severity	35

DEFINITIONS

REPORTABLE TRAFFIC CRASH

A Reportable Traffic Crash is one which results in bodily injury or death of any person or a total property damage of \$1000 or more.

CRASH SEVERITY

Fatal Crash A traffic crash involving one or more persons who

were killed.

Injury Crash A traffic crash involving one or more persons who

were injured but there were no fatalities.

Property Damage Only (PDO)A traffic crash involving property damage of \$1000

or more with no injuries or fatalities.

INJURY STATUS

Fatal Injury Any injury resulting in death within 30 days after

the traffic crash.

Incapacitating Injury Any injury, other than a fatal injury, which prevents

the injured person from walking, driving or normally continuing any activities the person was capable of performing before the injury occurred.

Non-Incapacitating InjuryAny injury, other than a fatal or incapacitating

injury, which is evident to observers at the scene of

the traffic crash

Possible Injury No evidence of an injury, but complaint of pain.

QUICK LOOK

2014 Crash Counts

TOTAL CRASHES	14699
FATAL CRASHES	131
INJURY CRASHES	2818
PDO CRASHES	11750

2014 Involved Counts

NUMBER OF VEHICLES	22966
NUMBER OF DRIVERS	21316
NUMBER OF PERSONS	30891
NUMBER OF PEDESTRIANS	111
NUMBER OF PEDACYCLISTS	74

2014 Injury/Fatal Counts

INJURY CRASHES	2818
NUMBER INJURED	3944
FATAL CRASHES	131
NUMBER KILLED	150
PEDESTRIAN CRASHES	100
PEDESTRIANS INJURED	106
PEDESTRIANS KILLED	5
BICYCLIST CRASHES	72
BICYCLISTS INJURED	69
BICYCLISTS KILLED	5

2014 Location Counts

URBAN CRASHES	8484
RURAL CRASHES	6215

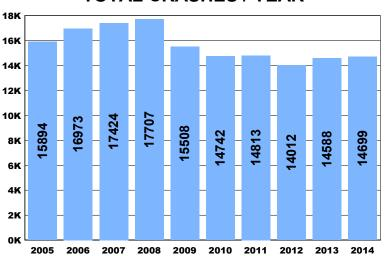
2014 Alcohol Statistics

ALCOHOL RELATED CRASHES	883
ALCOHOL FATAL CRASHES	48
ALCOHOL FATALITIES	51
ALCOHOL INJURY CRASHES	327
ALCOHOL INJURIES	456
ALCOHOL PDO CRASHES	508

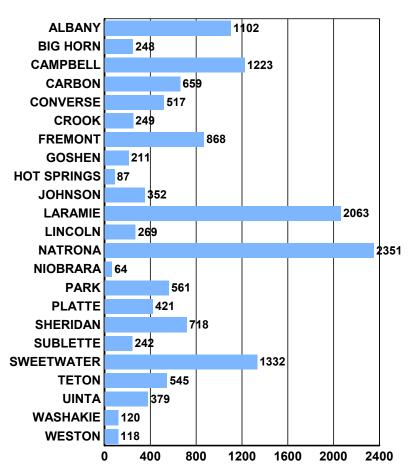
2014 Motorcycle Statistics

MOTORCYCLE CRASHES	290
MOTORCYCLE FATALITIES	16
MOTORCYCLE INJURIES	258

TOTAL CRASHES / YEAR



2014 CRASHES / COUNTY



2014 WYOMING ECONOMIC LOSS/COUNTY

COUNTY	POPULATION	ECONOMIC LOSS
ALBANY	37,422	\$1,520,190,732
BIG HORN	11,994	\$359,408,802
CAMPBELL	15,748	\$1,991,712,402
CARBON	48,176	\$1,041,991,041
CONVERSE	14,313	\$663,711,432
CROOK	7,184	\$368,292,815
FREMONT	40,998	\$1,338,265,706
GOSHEN	13,612	\$263,663,637
HOT SPRINGS	4,847	\$132,138,572
JOHNSON	8,628	\$432,262,453
LARAMIE	95,809	\$3,381,470,435
LINCOLN	18,364	\$399,326,089
NATRONA	80,973	\$3,326,537,633
NIOBRARA	2,541	\$158,482,020
PARK	29,227	\$778,844,466
PLATTE	8,765	\$726,138,139
SHERIDAN	29,824	\$873,564,167
SUBLETTE	10,041	\$295,335,158
SWEETWATER	45,237	\$1,940,904,427
TETON	22,268	\$870,405,185
UINTA	21,066	\$574,242,869
WASHAKIE	8,463	\$152,099,391
WESTON	7,158	\$178,991,688
TOTAL	582,658	\$21,767,979,259

Population Source: U.S. Census Bureau 2013 estimates - no 2014 estimates available.

Figures used to determine Economic Loss came from the US Department of Transportation Memorandun; have been updated from 2008 to 2012 for the "Treatment of the Economic Value of a Statistical Life in Departmental Analyses." WYDOT has adopted a slightly modified version of the Relative Disutility Factors by Injury Status level (MAIS) found on page 5 of the attachment in this US DOT Memorandum.

2010 - 2014 HOLIDAY CRASH STATISTICS

Time Period		2014	2013	2012	2011	2010
New Years	Hours	36	108	84	84	84
	Crashes	98	148	168	189	112
	Fatal	0	0	2	0	1
	Injury	13	17	33	26	18
	PDO	85	131	133	163	93
	Fatalities	0	0	2	0	1
	Injuries	17	17	48	39	29
Memorial Day	Hours Crashes Fatal Injury PDO Fatalities Injuries	84 102 0 30 72 0 39	84 107 2 27 78 2 42	84 91 2 21 68 3	84 93 0 23 70 0 33	84 100 1 30 69 1 48
Independence Day	Hours	84	108	36	84	84
	Crashes	111	147	48	128	123
	Fatal	3	3	0	0	2
	Injury	32	40	14	47	34
	PDO	76	104	34	81	87
	Fatalities	3	3	0	0	2
	Injuries	42	57	16	66	50
Labor Day	Hours	84	84	84	84	84
	Crashes	114	115	96	103	109
	Fatal	1	0	2	1	1
	Injury	24	35	17	24	29
	PDO	89	80	77	78	79
	Fatalities	1	0	2	1	2
	Injuries	33	48	22	27	41
Thanksgiving	Hours	108	108	108	108	108
	Crashes	164	122	155	148	197
	Fatal	0	0	2	0	5
	Injury	27	19	28	30	29
	PDO	137	103	125	118	163
	Fatalities	0	0	2	0	5
	Injuries	40	22	38	38	42
Christmas	Hours Crashes Fatal Injury PDO Fatalities Injuries	108 253 0 35 218 0 46	36 21 0 5 16 0 8	108 164 1 21 142 1 26	84 81 0 16 65 0 25	84 80 1 10 69 1

2014 WYOMING FATAL CRASH MAP

by County

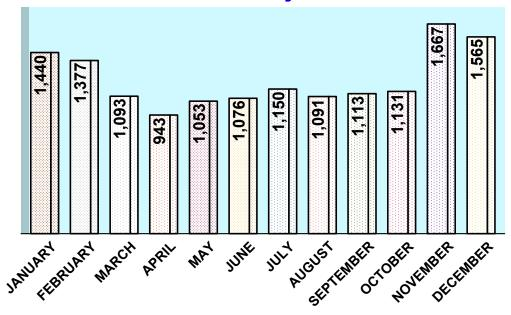


GENERAL CRASH INFORMATION

2014 Crash Counts by County

	Fatal Crashes	Fatalities	Injury Crashes	Injuries	PDO Crashes	Total Crashes
ALBANY	7	7	199	269	896	1102
BIG HORN	8	8	41	56	199	248
CAMPBELL	11	16	275	398	937	1223
CARBON	9	10	144	229	506	659
CONVERSE	5	7	87	116	425	517
CROOK	2	2	47	63	200	249
FREMONT	10	12	152	221	706	868
GOSHEN	2	2	29	39	180	211
HOT SPRINGS	2	2	14	21	71	87
JOHNSON	4	4	38	54	310	352
LARAMIE	17	21	484	670	1562	2063
LINCOLN	3	3	53	78	213	269
NATRONA	11	13	427	565	1913	2351
NIOBRARA	3	5	15	24	46	64
PARK	3	3	101	144	457	561
PLATTE	6	7	83	122	332	421
SHERIDAN	2	2	121	155	595	718
SUBLETTE	4	4	29	38	209	242
SWEETWATER	13	13	285	385	1034	1332
TETON	2	2	73	121	470	545
UINTA	3 2	3 2	78	113	298	379
WASHAKIE			19	26	99	120
WESTON	2	2	24	37	92	118
Total	131	150	2818	3944	11750	14699

Crash Count by Month



2010 TO 2014 COLLISION TYPE CRASHES

Harmful Event Category	2010	2011	2012	2013	2014	Total
Non-Collision Crashes	2190	2087	1860	1900	1928	9965
Moving Vehicle Crashes	7642	7795	7167	7795	7892	38291
Animal Crashes	2514	2422	2698	2277	2314	12225
Fixed Object Crashes	2396	2509	2287	2614	2565	12371
Others	0	0	0	2	0	2
Total	14742	14813	14012	14588	14699	72854



PEOPLE INVOLVED INFORMATION

2014 TOTAL DRIVERS INVOLVED IN FATAL CRASHES

DRIVER'S AGE

DRIVER'S GENDER	14 - 16	17 - 20	21 - 24	25 - 29	30 - 39	40 - 49	50 - 59	60 - 69	70 +	Total
Female	3	4	5	3	12	5	10	4	3	49
Male	3	5	13	15	31	24	24	13	11	139
Total	6	9	18	18	43	29	34	17	14	188

2014 TOTAL DRIVERS INVOLVED IN INJURY CRASHES

DRIVER'S AGE

DRIVER'S GENDER	1 - 13	14 - 16	17 - 20	21 - 24	25 - 29	30 - 39	40 - 49	50 - 59	60 - 69	70 +	UK	Total
Female	2	61	231	190	168	307	239	190	146	88	1	1623
Male	3	75	324	283	290	489	370	428	270	144	0	2676
Unknown	0	0	0	0	0	1	0	0	0	0	66	67
Total	5	136	555	473	458	797	609	618	416	232	67	4366

Unknown gender & age are a result of hit and run crashes

2014 TOTAL DRIVERS INVOLVED IN PDO CRASHES

DRIVER'S AGE

DRIVER'S GENDER	1 - 13	14 - 16	17 - 20	21 - 24	25 - 29	30 - 39	40 - 49	50 - 59	60 - 69	70 +	UK	Total
Female	1	217	766	672	721	1047	782	802	520	318	4	5850
Male	1	271	1048	989	1172	1844	1563	1615	1038	612	10	10163
Unknown	0	0	0	0	0	0	0	0	0	0	749	749
Total	2	488	1814	1661	1893	2891	2345	2417	1558	930	763	16762

Unknown gender & age are a result of hit and run crashes

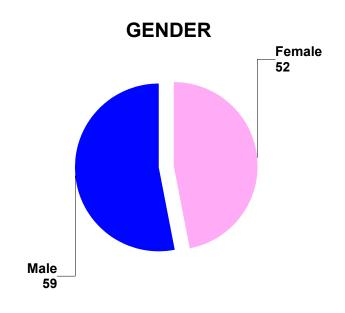
OCCUPANTS WITH SEAT BELT / USAGE BY COUNTY from STATE CRASH DATA

			2012						20 1	3							20	14		
	Proper Use	Misus		ot sed	Not Avail	Prope Use	r	Misu	ıse	No Use		No Ava		Prope Use		Misı	ıse	No Use		Not Avail
							ALB	'AA	Y											
Driver's	1154 8	4% 0	<mark>0% 2</mark> 1	7	4 0%	1368		2		230	14%	2	0%	1254	85%	0	0%		15%	1
Passenger's	425 7	3% 10	<mark>2% 1</mark> 4	7 25 %		482	80%	20	3%	100	17%	4	1%	413	79%	26	5%	72	14%	14
J							BIG I	HOR	N											
Driver's	82 5	9% 0	0% 5	2	5 4%		59%		1%	58	36%	6	4%	142	67%	2	1%	66	31%	2
Passenger's	32 3	0% 1	1% 7	'2 <mark>69</mark> %		23	19%		0%	97	81%	0	0%	44	70%	4	6%	14	22%	1
J						C	AMF	PBE	LL											
Driver's	1146 8	1% 1	0% 27	0	4 0%	1295		0		259	17%	3	0%	1500	86%	4	0%		14%	0
Passenger's	530 7	4% 25	<mark>3%</mark> 16	0 22%		575	75 %	33	4%	152	20%	2	0%	577	74%	27	3%	179	23%	1
J							CAR	BOI	N											
Driver's	548 7	7% 1	<mark>0% 1</mark> 5	6	3 0%	588			1%	191	24%	1	0%	599	81%	1	0%		19%	0
Passenger's	212 7	5 % 9	3 % 6	3 <mark>22</mark> %		233	74%	11	4%	61	19%	8	3%	217	68%	4	1%	91	28%	8
J						C	ONV	/ER	SE											
Driver's	323 7	8% 0	0% 8	6	4 1%		75 %	0	0%	140	25%	0	0%	449	78%	1	0%		21%	0
Passenger's	134 6	9% 5	3 % 5	4 28 %		182	80%	5	2%	40	18%	0	0%	144	68%	4	2%	62	29%	2
J							CR	OOK	(
Driver's	118 7	6% 0	0 % 3	6	2 1%	142	75%		1%	44	23%	1	1%	150	80%	0	0%	38	20%	0
Passenger's	51 8	8% 2	3%	5 <mark>9</mark> %		64	74%		0%	21	24%	1	1%	80	51%	1	1%	76	48%	0
J							FRE	1ON	ΙΤ											
Driver's	656 7	4% 1	0% 22	3	5 1%		74%	0		228	26%	3	0%	728	73%	3	0%		26%	1
Passenger's	299 6	3% 12	<mark>3%</mark> 16	6 35 %		260	63%	16	4%	125	30%	9	2%	310	71%	15	3%	106	24%	5
J							GOS	HFI	N											
Driver's	141 6	4% 0	0% 7	9	1 0%	157		1	0%	45	22%	0	0%	170	77%	0	0%	50	23%	1
Passenger's	57 7	7% 4	5 % 1	3 18%		59	77%	5	6%	12	16%	1	1%	83	81%	4	4%	15	15%	1
5						НС	T SI	PRIN	NGS											
Driver's	63 5	0% 0	0% 5	0	14		75%	0	0%	22	25%	0	0%	47	59%	1	1%	31	39%	0
Passenger's	28 4	9% 1	<mark>2</mark> % 2	8 <mark>49%</mark>		24	80%	0	0%	6	20%	0	0%	26	74%	0	0%	9	26%	0
-							JOHI	NSO	N											
Driver's	142 7	0% 0	0% 5	8	3 1%	206		1	0%	70	25%	0	0%	170	68%	2	1%	77	31%	0
Passenger's	91 8	1% 4	4% 1	8 <mark>16</mark> %		72	64%	2	2%	37	33%	1	1%	72	64%	2	2%	38	34%	1
							LAR	AMI	E											
Driver's	2594 8	9% 2	<mark>0% 3</mark> 1	5	8 0%	3044	90%	8	0%	341	10%	3	0%	2961	90%	5	0%		10%	1
Passenger's	1041 8	3% 62	<mark>5% 1</mark> 4	6 1 <mark>2</mark> %		1066	82%	51	4%	171	13%	8	1%	1035	77%	56	4%	240	18%	12
							LINC	OL	N											
Driver's	168 7	2% 0	0% 5	9	5 2 %	205			0%	49	19%	0	0%	190	80%	3	1%	44	19%	0
Passenger's	96 6	<mark>2%</mark> 6	4% 5	2 34%		129	83%	7	4%	19	12%	1	1%	103	82%	2	2%	17	14%	3
						1	NATE	RON	ΙA											
Driver's	2592 8	0% 3	<mark>0% 6</mark> 4	4	3 0%	3011				560	16%	1	0%	3079	85%	5	0%		15%	3
Passenger's	1159 8	<mark>4%</mark> 43	<mark>3%</mark> 17	2 1 <mark>3</mark> %		1240						5	0%	1246	79%	64	4%	266	17%	4
						١	IIOB	RAF	RA											
Driver's	36 6	8% 0	0% 1	7	0 0%		76%		0%	14	20%	3	4%	35	58%	0	0%	25	42%	0
Passenger's	25 7			9 26%		25	71%		0%		20%		9%		61%	1	3%	11	35%	0
G -							РΑ	RK												
Driver's	430 7	4% 0	<mark>0% 1</mark> 5	0	4 1%	429			1%	163	27%	0	0%	434	74%	0	0%		26%	0
Passenger's	139 5			6 <mark>40%</mark>		138					43%		0%		62%			86	33%	1
		-															-			

		201	2			201	13	2014				
	Proper Use	Misuse	Not Used	Not Avail	Proper Use	Misuse	Not Used	Not Avail	Proper Use	Misuse	Not Used	Not Avail
					PL	ATTE						
Driver's	191 <mark>80</mark> %	6 0 0%	46	1 0%	241 82%	1 0%	50 17%	2 1%	320 81%	0 0%	73 1 <mark>9</mark> %	1
Passenger's	117 <mark>86</mark> %	8 6 %	11 <mark>8%</mark>		102 <mark>89</mark> %	2 2%	10 <mark>9</mark> %	1 1%	164 61 %	5 2 %	99 37%	3
					SHE	RIDAN						
Driver's	475 71 %	6 1 0 %	189	0 0%	618 75 %	2 0%	198 24 %	2 0%	584 72 %	0 0%	28%	0
Passenger's	198 <mark>64</mark> %	6 2 %	106 34 %		219 74%	8 3%	67 23 %	2 1%	212 79 %	8 <mark>3</mark> %	45 17%	3
					SUB	LETTE						
Driver's	81 60 %	6 0 0 %	54	0 0%	115 74%	0 0%	41 26%	0 0%	119 75 %	1 1%	36 23 %	2
Passenger's	28 74 %	6 1 3%	9 24%		33 72 %	1 2%	12 26 %	0 0%	67 <mark>83</mark> %	3 4%	10 12%	1
					SWEE	TWATER						
Driver's	1399 81%	6 5 0 %	304	7 0%	1480 <mark>83</mark> %	3 0%	291 16%	4 0%	1459 84%	2 0%	16%	1
Passenger's	612 <mark>80</mark> %	6 15 2 %	142 <mark>18%</mark>		538 71 %	36 5 %	172 23 %	13 <mark>2</mark> %	494 62 %	24 <mark>3</mark> %	270 34%	15
					TE	TON						
Driver's	567 <mark>80</mark> %	6 0 0%	140	3 0%	403 71%	2 0%	164 29 %	0 0%	538 77%	3 <mark>0</mark> %	23%	0
Passenger's	302 <mark>58</mark> %	6 14 <mark>3</mark> %	204 <mark>39%</mark>		186 <mark>61</mark> %	9 3%	112 36%	0 <mark>0</mark> %	208 57 %	17 <mark>5</mark> %	140 38%	1
					U	INTA						
Driver's	313 70%	6 0 0%	128	4 1%	312 75%	1 0%	104 25 %	1 0%	301 81%	0 0%	70 19%	1
Passenger's	129 <mark>65</mark> %	6 5 3 %	63 <mark>32%</mark>		168 <mark>80</mark> %	6 3%	36 17%	0 0%	152 76 %	6 <mark>3</mark> %	39 <mark>20</mark> %	3
					WAS	SHAKIE						
Driver's	52 51 %	6 0 0 %	49	0 0%	64 45%	0 0%	78 55 %	0 0%	58 45 %	0 0%	70 55 %	0
Passenger's	27 <mark>57</mark> %	3 6%	17 36%		36 71 %	5	9 18%	1 2 %	21 60 %	2 6%	11 31%	1
					WE	STON						
Driver's	65 58 %	6 0 0%	46	1 1%	55 64%	1 1%	28 33 %	1 1%	64 58%	1 1%	46 41%	0
Passenger's	16 50 %	6 0 0 %	16 50%		10 40%	1 4%	14 56%	0 0%	14 44%	0 0%	18 56%	0
					Т	OTAL						
Daireada	13374	14	3368	81	15019	36	3368	33	15351	34	3323	14
Driver's	79%	0%	20%	0%	81%	42%	39%	38%	82%	0%	18%	0%
Passenger's	5748	242	1,769	0	5864	298	1537	60	5863	289	1914	80
. accornger c	74%	3%	23%	0%	76%	4%	20%	1%	72 %	4%	23%	0%
					COMBIN	IED TOTA	AL					
Driver's &	19122	256	5137	81	20883	334	4905	93	21214	323	5237	94
Passenger's	78%	1%	21%	0%	80%	1%	19%	0%	79%	1%	19%	0%
3 -	10/0	1 /0	£1/0	U /0	OO /0	1 /0	1970	U /0	1 3 /0	1 /0	13/0	U /0

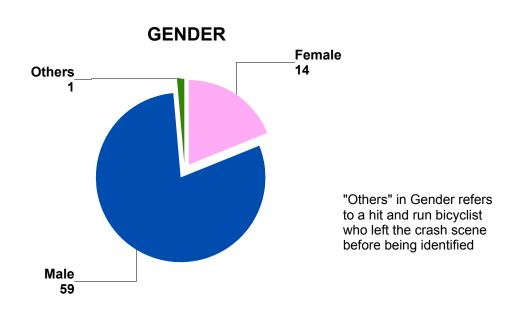
2014 PEDESTRIANS IN ALL CRASHES AGE / INJURY STATUS

	Fatal	Incap	Non-Incap	Possible	Total
0 - 13	0	2	8	10	20
14 - 16	0	0	6	5	11
17 - 20	0	1	4	3	8
21 - 24	0	0	3	6	9
25 - 29	1	3	5	7	16
30 - 39	1	2	6	3	12
40 - 49	0	2	2	2	6
50 - 59	2	7	6	4	19
60 - 69	0	1	1	4	6
70 +	1	0	3	0	4
Total	5	18	44	44	111



2014 BICYCLIST IN ALL CRASHES AGE / INJURY STATUS

	Fatal	Incap	Non-Incap	Possible	Total
0 - 13	0	4	10	3	17
14 - 16	0	0	7	1	8
17 - 20	0	0	5	4	9
21 - 24	1	0	3	0	4
25 - 29	0	0	3	0	3
30 - 39	0	1	4	2	7
40 - 49	1	1	2	2	6
50 - 59	1	2	5	4	12
60 - 69	1	1	2	1	5
70 +	1	1	0	0	2
Unknown	0	0	0	1	1
Total	5	10	41	18	74



ENVIRONMENTAL

2014 CRASHES WITH ROAD SURFACE TYPE

Road Surface	Fatal Crashes	Injury Crashes	PDO Crashes	Total Crashes
Asphalt	116	2126	7308	9550
Brick/Stone	0	0	1	1
Concrete	9	563	2017	2589
Dirt	3	72	150	225
Gravel/Rock	5	102	214	321
Unknown	0	5	2264	2269
Total	131	2818	11750	14699

Unknown road surface crashes include animal crash forms where element is not included

2014 CRASHES ROAD CONDITIONS

Road Conditions		Fatal Crashes		ury shes	PE Cras	_	Total Crashes		
	1st Condition	2nd Condition	1st Condition	2nd Condition	1st Condition	2nd Condition	1st Condition	2nd Condition	
Dry	103	2	1927	13	7156	29	9186	44	
Wet	6	2	190	27	707	77	903	106	
Ice/Frost	11	6	448	88	2339	474	2798	568	
Snow	6	6	178	217	1194	1,098	1378	1321	
Mud/Dirt/Gravel	1	0	28	11	49	32	78	43	
Slush	2	0	24	24	101	143	127	167	
Oil/Fuel	1	0	1	0	0	0	2	0	
Sand on Dry Pavement	0	0	4	3	3	2	7	5	
Sand on Icy Road	0	1	2	7	11	18	13	26	
Water Standing/Running	1	0	4	5	8	12	13	17	
Other	0	0	2	0	11	4	13	4	
Unknown	0	0	10	2	171	6	181	8	
Total	131	17	2818	397	11750	1895	14699	2309	

NOTE: Every crash can have two road condition choices

2014 CRASHES WEATHER CONDITIONS

Weather Conditions	Fatal Crashes		Inji Cras	-		DO shes	Tota Crasi	
	1st Condition	2nd Condition	1st Condition	2nd Condition	1st Condition	2nd Condition	1st Condition	2nd Condition
Clear	106	0	2167	8	8448	26	10721	34
Raining	1	0	82	7	293	19	376	26
Snowing	9	0	302	16	1677	42	1988	58
Fog	2	0	10	4	65	12	77	16
Blowing Dust/Sand/Dirt	0	1	2	2	5	5	7	8
Severe Wind Only	2	0	30	7	153	35	185	42
Blizzard	0	0	9	14	31	27	40	41
Sleet/Hail/Freezing Rain	0	0	7	8	40	23	47	31
Blowing Snow	2	3	41	58	270	289	313	350
Cloudy, Overcast	8	2	152	21	542	92	702	115
Smoke	0	0	0	0	3	0	3	0
Other	0	0	1	0	12	1	13	1
Unknown	1	0	15	1	210	3	226	4
Total	131	6	2818	146	11749	574	14698	726

NOTE: Every crash can have two weather condition choices

2014 CRASHES LIGHTING CONDITIONS

Lighting Conditions	Fatal Crashes	Injury Crashes	PDO Crashes	Total Crashes
Darkness Lighted	2	254	1034	1290
Darkness Unlighted	56	498	2776	3330
Dawn	4	46	356	406
Daylight	64	1929	7090	9083
Dusk	4	85	310	399
Other	0	0	2	2
Unknown	1	6	182	189
Total	131	2818	11750	14699

VEHICLES

2014 VEHICLE TYPES

Number of Vehicles involved in:

Vehicle Type	Fatal Crashes	Injury Crashes	PDO Crashes	Total Vehicles
Passenger	40	1624	5555	7219
Passenger Van	9	133	479	621
PU	58	1160	4678	5896
School Bus	0	9	39	48
Other Bus	0	2	14	16
Transit Bus	0	3	9	12
Charter Bus	1	2	3	6
MC > 150cc	16	226	56	298
Off Road MC	0	3	0	3
Low Speed Vehicle	0	0	1	1
Other Vehicle	0	6	20	26
SUV	36	913	3170	4119
Cargo Van	0	16	109	125
Motor Home	0	10	34	44
Light Truck (< 10K)	0	3	9	12
Medium Truck (>10K - <26K)	7	38	162	207
Heavy Truck (>26K)	22	349	1259	1630
Farm Equipment	0	1	4	5
Construction Vehicle	0	6	25	31
MC <150 cc	1	4	0	5
Moped	0	2	0	2
Snowmobile	0	1	0	1
ATV	1	16	8	25
MPV	0	7	4	11
Unknown	0	8	2595	2603
Total	191	4542	18233	22966

2014 VEHICLE WITH CONTRIBUTING CIRCUMSTANCES

Number of Vehicles involved in:

Contributing Circumstances	Fatal Crashes	Injury Crashes	PDO Crashes	Total Vehicles
Brakes	0	35	100	135
Cruise Control	0	2	19	21
Defroster	0	1	2	3
Exhaust System	0	0	1	1
Lights (Head, Signal, or Tail)	0	1	8	9
Mirrors	0	0	1	1
None	0	0	0	0
Other	2	38	160	200
Oversized Load	0	3	9	12
Power Train	0	5	23	28
Rain/Snow/Ice on Windshield	0	3	28	31
Stalled Vehicle	0	2	9	11
Steering	0	14	39	53
Suspension	0	2	14	16
Tinted Windows	0	0	2	2
Tire	7	24	105	136
Trailer Brakes	0	2	18	20
Truck Coupling/Trailer Hitch/	0	2	25	27
Unknown	0	0	0	0
Vehicle Cargo Blocking View	0	0	5	5
Wheels	0	1	30	31
Windows/Windshield	0	4	3	7
Wipers	0	0	1	1
	0	0	0	0
Total	9	139	602	750

WYOMING COMMUNITIES

2014
CITY/TOWN CRASHES WITH INJURIES AND FATALITIES

City/Town	Fatal Crashes	Injury Crashes	PDO Crashes	Total Crashes	# Persons Injured	# Persons Killed
AFTON	0	1	4	5	8	0
ALPINE	0	1	3	4	1	0
BAGGS	0	0	1	1	0	0
BASIN	0	0	10	10	0	0
BEAR RIVER	0	0	1	1	0	0
BIG PINEY	0	0	6	6	0	0
BUFFALO	0	10	51	61	11	0
BURLINGTON	0	0	2	2	0	0
BURNS	0	0	2	2	0	0
BYRON	0	0	3	3	0	0
CASPER	7	344	1594	1945	452	9
CHEYENNE	8	425	1309	1742	577	10
CHUGWATER	0	3	6	9	3	0
CODY	1	33	169	203	39	1
COKEVILLE	0	1	5	6	2	0
COWLEY	0	0	2	2	0	0
DAYTON	0	0	2	2	0	0
DIAMONDVILLE	0	1	5	6	3	0
DOUGLAS	1 0	31	141 12	173	39	1
DUBOIS EAST THERMOPOLIS	0	1 0	2	13 2	1 0	0 0
EVANSTON	0	18	56	74	24	0
EVANSVILLE	0	14	50 51	65	16	0
FRANNIE	0	0	1	03 1	0	0
GILLETTE	2	200	682	884	286	2
GLENDO	0	0	2	2	0	0
GLENROCK	0	1	23	24	1	Ö
GRANGER	Ö	0	1	1	0	Ö
GREEN RIVER	Ö	25	126	151	28	Ö
GREYBULL	Ö	3	26	29	3	Ö
GUERNSEY	Ō	Ō	10	10	0	Ō
HANNA	0	1	0	1	1	0
HARTVILLE	0	0	1	1	0	0
HUDSON	0	1	2	3	1	0
HULETT	0	1	3	4	1	0
JACKSON	1	32	238	271	39	1
KAYCEE	0	0	1	1	0	0
KEMMERER	0	2	24	26	2	0
LAGRANGE	0	0	1	1	0	0
LANDER	0	15	98	113	17	0
LARAMIE	0	106	508	614	140	0
LINGLE	0	0	4	4	0	0
LOST SPRINGS	0	0	1	1	0	0
LOVELL	0	8	20	28	12	0
LUSK LYMAN	0	4	8 2	12	4	0
MARBLETON	0 0	4 0	1	6 1	6 0	0 0
MEETEETSE	0	0	1	1	0	0
MIDWEST	0	0	1	1	0	0
MILLS	0	17	70	87	23	0
MOORCROFT	0	3	13	16	4	0
MOUNTAIN VIEW	Ö	0	1 17	10	0	0
NEWCASTLE	0	5	26	31	7	Ö
PINE BLUFFS	0	1	8	9	2	0

City/Town	Fatal Crashes	Injury Crashes	PDO Crashes	Total Crashes	# Persons Injured	# Persons Killed
PINEDALE	0	3	20	23	4	0
POWELL	0	14	56	70	14	0
RANCHESTER	0	0	4	4	0	0
RAWLINS	0	27	119	146	51	0
RIVERTON	1	57	236	294	69	1
ROCK RIVER	0	0	1	1	0	0
ROCK SPRINGS	3	120	423	546	155	3
SARATOGA	0	3	12	15	4	0
SHERIDAN	1	59	361	421	77	1
SHOSHONI	0	0	3	3	0	0
SINCLAIR	0	2	10	12	2	0
STAR VALLEY RANCH	1	0	0	1	0	1
SUNDANCE	0	3	20	23	5	0
THAYNE	0	0	2	2	0	0
THERMOPOLIS	0	5	25	30	5	0
TORRINGTON	1	14	66	81	16	1
UPTON	0	1	3	4	1	0
WAMSUTTER	0	4	6	10	5	0
WHEATLAND	0	9	43	52	13	0
WORLAND	0	11	53	64	14	0
WRIGHT	0	1	9	10	1	0
Total	27	1645	6812	8484	2189	31

2014 CITY/TOWN CRASHES INTERSECTION TYPE AND MANNER OF COLLISION

Intersection Type

Manner of Collision	Five (5) Point or more	Four (4) -Way Intersection	Intersection as part of an Interchange	L Intersection	Not an Intersection	Roundabout	T Intersection	Y Intersection	Total
Angle (Front to Side), Opposing Direction	5	317	8	4	175	0	105	4	618
Angle Direction not Specified	0	6	2	0	10	0	4	0	22
Angle Right (Front to Side, includes Broadside)	1	910	33	4	282	17	170	3	1420
Angle Same Direction (Front to Side)	2	216	17	1	361	32	90	4	723
Head On (Front to Front)	1	83	2	1	109	0	31	1	228
Not a Collision w/2 Vehicles in Transport	0	0	1	0	27	0	2	1	31
Other	0	1	0	0	2	0	0	0	3
Rear End (Front to Rear)	8	783	94	0	819	4	282	12	2002
Rear to Front (Normally Backing)	1	49	4	0	137	0	43	0	234
Rear to Rear (Normally Backing)	0	4	1	0	55	0	0	0	60
Rear to Side (Normally Backing)	0	12	0	0	282	0	11	0	305
Sideswipe Opposite Direction (Meeting)	0	17	2	0	66	0	15	0	100
Sideswipe Same Direction (Passing)	4	106	19	1	455	14	48	1	648
Unknown	0	5	0	0	97	0	1	0	103
Total	22	2509	183	11	2877	67	802	26	6497

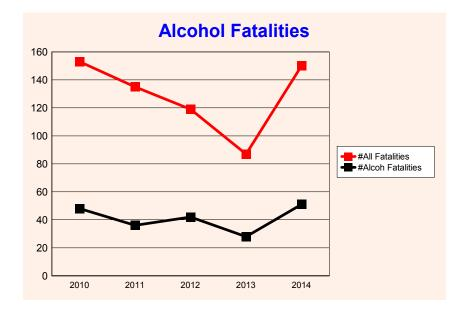
ALCOHOL INVOLVED CRASHES

2014 ALCOHOL INVOLVED TRAFFIC CRASHES

			Fatal	Crashes					Injury Cr	ashes			Р	DO Crash	es
Year	All Crashes		% Alcoh Crashes		Alcohol Fatalities	% Alcoh Fatalities	All Crashes	Alcohol Crashes	% Alcoh Crashes	* Total Injuries	* Alcohol Injuries	% Alcoh Injuries	All Crashes	Alcohol Crashes	% Alcoh Crashes
2010	137	45	33%	153	48	31%	3183	397	12%	4492	562	13%	11422	517	5%
2011	120	33	28%	135	36	27%	3017	414	14%	4159	595	14%	11676	545	5%
2012	108	42	39%	119	42	35%	2803	395	14%	3891	532	14%	11100	540	5%
2013	75	24	32%	87	28	32%	2793	353	13%	3766	480	13%	11720	499	4%
2014	131	48	37%	150	51	34%	2818	327	12%	3944	456	12%	11750	508	4%

^{*} Injuries include injuries from fatal crashes





ALCOHOL INVOLVED CRASHES WITH AGE OF DRINKING DRIVERS

Drivers Involved in

Age Groups	Fatal Crashes	Injury Crashes	PDO Crashes	Total Drivers
14 - 16	1	4	2	7
17 - 20	2	49	45	96
21 - 24	5	56	84	145
25 - 29	4	64	66	134
30 - 39	8	74	86	168
40 - 49	3	69	72	144
50 - 59	9	25	45	79
60 - 69	3	8	13	24
70 - 79	0	3	3	6
Unknown	0	2	5	7
Total	35	354	421	810

2011 Drivers Involved in

Age Groups	Fatal Crashes	Injury Crashes	PDO Crashes	Total Drivers
14 - 16	0	1	6	7
17 - 20	2	39	45	86
21 - 24	5	70	89	164
25 - 29	2	74	90	166
30 - 39	4	85	91	180
40 - 49	6	58	71	135
50 - 59	1	32	56	89
60 - 69	0	9	14	23
70 - 79	1	3	4	8
Unknown	0	0	7	7
Total	21	371	473	865

2012 Drivers Involved in

Age Groups	Fatal Crashes	Injury Crashes	PDO Crashes	Total Drivers
14 - 16	0	4	2	6
17 - 20	2	29	65	96
21 - 24	6	81	84	171
25 - 29	5	56	76	137
30 - 39	11	84	99	194
40 - 49	6	48	65	119
50 - 59	3	49	57	109
60 - 69	2	7	16	25
70 - 79	1	0	6	7
80 +	0	0	1	1
Unknown	0	0	4	4
Total	36	358	475	869

ALCOHOL INVOLVED CRASHES WITH AGE OF DRINKING DRIVERS

2013 Drivers Involved in

Age Groups	Fatal Crashes	Injury Crashes	PDO Crashes	Total Drivers
14 - 16	0	2	1	3
17 - 20	2	31	40	73
21 - 24	1	62	102	165
25 - 29	6	55	84	145
30 - 39	6	92	106	204
40 - 49	4	45	91	140
50 - 59	5	48	58	111
60 - 69	0	10	13	23
70 - 79	1	3	4	8
80 +	0	1	1	2
Unknown	0	2	5	7
Total	25	351	505	881

2014 Drivers Involved in

Age Groups	Fatal Crashes	Injury Crashes	PDO Crashes	Total Drivers
14 - 16	1	15	16	32
17 - 20	3	20	28	51
21 - 24	6	55	95	156
25 - 29	6	52	79	137
30 - 39	11	75	127	213
40 - 49	7	53	66	126
50 - 59	6	41	67	114
60 - 69	2	18	26	46
70 - 79	1	4	4	9
80 +	0	1	3	4
Unknown	0	0	5	5
Total	43	334	516	893

ALCOHOL INVOLVED FATAL CRASHES

2014 ALCOHOL INVOLVED FATAL CRASHES BY COUNTY

County	Number Crashes	Number Injured	Number Killed
Albany	1	1	1
Big Horn	5	3	5
Campbell	6	2	7
Carbon	3	5	3
Converse	3	0	4
Crook	1	0	1
Fremont	3	1	3
Goshen	1	0	1
Hot Springs	1	2	1
Johnson	1	0	1
Laramie	3	Ō	4
Lincoln	1	0	1
Natrona	2	Ō	2
Niobrara	1	3	1
Park	3	3	3
Platte	1	0	1
Sheridan	1	Ō	1
Sublette	2	Ō	2
Sweetwater	9	0	9
Total	48	20	51

2014 ALCOHOL INVOLVED FATAL CRASHES BY CITY

City	Number Crashes	Number Injured	Number Killed
CASPER	2	0	2
CHEYENNE	1	0	1
CODY	1	0	1
DOUGLAS	1	0	1
GILLETTE	1	0	1
RIVERTON	1	1	1
ROCK SPRINGS	3	0	3
STAR VALLEY RANCH	1	0	1
TORRINGTON	1	0	1
Total	12	1	12

2014 ALCOHOL INVOLVED FATAL CRASHES VEHICLE TYPE

Vehicle Type	Number of Vehicles	
ATV	1	
Heavy Truck > 26,000	2	
MC > 150 cc	3	
Medium Truck	1	
PU	24	
Passenger	16	
Passenger Van	1	
SUV	13	
Total	61	

2014 ALCOHOL INVOLVED FATAL CRASHES ESTIMATED SPEED

Estimated Speed	Fatal Crashes		
0 - 13	3		
14 - 16	1		
25 - 29	1		
30 - 50	5		
50 - 65	21		
65 +	20		
Others	10		
Total	61		

2014 ALCOHOL INVOLVED FATAL CRASHES WITH AGE AND GENDER OF DRIVERS

Age Groups	Male	Female	Total Drivers
14 - 16	0	1	1
17 - 20	2	1	3
21 - 24	5	1	6
25 - 29	6	0	6
30 - 39	8	3	11
40 - 49	6	1	7
50 - 59	4	2	6
60 - 69	2	0	2
70 - 79	1	0	1
Total	34	9	43

ALCOHOL INVOLVED INJURY CRASHES

2014 ALCOHOL INVOLVED INJURY CRASHES BY COUNTY

2014 ALCOHOL INVOLVED INJURY CRASHES BY CITY

Number of

Number

City	Crashes	Injured
BUFFALO	1	1
CASPER	37	52
CHEYENNE	50	74
CODY	3	3
DOUGLAS	8	10
DUBOIS	1	1
EVANSTON	1	2
EVANSVILLE	5	5
GILLETTE	21	30
GREEN RIVER	2	2
GREYBULL	1	1
JACKSON	1	1
LANDER	1	1
LARAMIE	16	21
MILLS	5	5
NEWCASTLE	1	2
POWELL	2	2
RAWLINS	7	18
RIVERTON	5	7
ROCK SPRINGS	20	22
SARATOGA	1	1
SHERIDAN	4	5
SINCLAIR	1	1
THERMOPOLIS	1	1
TORRINGTON	3	3
UPTON	1	1
WHEATLAND	2	2
WORLAND	1	1
Total	202	275

County	Injury Crashes	Number Injured
Albany	20	26
Big Horn	1	1
Campbell	32	43
Carbon	12	23
Converse	10	12
Crook	7	7
Fremont	27	43
Goshen	4	4
Hot Springs	1	1
Johnson	3	3
Laramie	56	81
Lincoln	8	11
Natrona	52	68
Park	9	9
Platte	3	3
Sheridan	15	18
Sublette	7	8
Sweetwater	36	44
Teton	11	13
Uinta	7	10
Washakie	1	1
Weston	5	7
Total	327	436

2014 ALCOHOL INVOLVED INJURY CRASHES WITH VEHICLE TYPE

Vehicle Type	Number of Vehicles	% Vehicles
ATV	3	0.7%
Cargo Van	3	0.7%
Heavy Truck > 26,000	16	3.5%
Light Truck	1	0.2%
MC > 150 cc	25	5.4%
MPV	1	0.2%
Moped	1	0.2%
Other Vehicle	1	0.2%
PU	148	32.2%
Passenger	173	37.7%
Passenger Van	7	1.5%
SUV	78	17.0%
Snowmobile	1	0.2%
Unknown	1	0.2%
Total	459	100%

2014 ALCOHOL INVOLVED INJURY CRASHES WITH ESTIMATED SPEED

Estimated Speed	Number of Vehicles	
0 - 20	117	
20 - 30	70	
30 - 50	104	
50 - 65	67	
65 +	48	
Others	53	
Total	459	

2014 ALCOHOL INVOLVED INJURY CRASHES WITH AGE AND GENDER OF DRIVERS

Age Groups	Male	Female	Unknown	Total Drivers
14 - 16	3	1	0	4
17 - 20	22	9	0	31
21 - 24	43	12	0	55
25 - 29	38	14	0	52
30 - 39	58	17	0	75
40 - 49	42	11	0	53
50 - 59	31	10	0	41
60 - 69	15	3	0	18
70 - 79	3	1	0	4
80 +	1	0	0	1
Total	256	78	0	334

ALCOHOL INVOLVED PDO CRASHES

2014 BY CITY

2014 BY COUNTY

County	PDO	
•	Crashes	
Albany	23	
Big Horn	3	
Campbell	43	
Carbon	18	
Converse	18	
Crook	8	
Fremont	47	
Goshen	6	
Hot Springs	4	
Johnson	7	
Laramie	61	
Lincoln	4	
Natrona	96	
Niobrara	2	
Park	17	
Platte	8	
Sheridan	40	
Sublette	11	
Sweetwater	57	
Teton	17	
Uinta	4	
Washakie	9	
Weston	5	
Total	508	

City	PDO
	Crashes
BUFFALO	4
CASPER	80
CHEYENNE	55
CODY	8
DOUGLAS	12
DUBOIS	2
EVANSTON	1
EVANSVILLE	1
GILLETTE	35
GLENROCK	1
GREEN RIVER	11
GREYBULL	1
GUERNSEY	1
JACKSON	7
LANDER	11
LARAMIE	19
LINGLE	1
LOVELL	1
LUSK	1
MILLS	8
NEWCASTLE	3
POWELL RANCHESTER	3 1
RAWLINS	13
RIVERTON	17
ROCK SPRINGS	35
SARATOGA	1
SHERIDAN	29
THERMOPOLIS	3
TORRINGTON	3
UPTON	1
WHEATLAND	3
WORLAND	7
WRIGHT	1
Total	380
Iotai	300

2014 ALCOHOL INVOLVED CRASHES WITH AGE AND BAC RESULTS OF DRIVERS

Age Groups		Drivers in Fatal	Drivers in Injury	Drivers in PDO
BAC	Results	Crashes	Crashes	Crashes
0 - 13 Total	Others	0 0	0 0	0 0
14 - 16		Ū	Ū	<u> </u>
	.1520 Others	0 1	1 3	0 4
Total		1	4	4
17 - 20	.0108 .0809 .1015 .1520 .2025 .55 + Others	1 0 0 0 1 0	2 2 4 7 0 0	2 1 6 5 2 1 23
Total		3	31	40
21 - 24 Total	.0108 .0809 .1015 .1520 .2025 .2530 .3035 Others	1 1 0 1 0 0 1 2 6	3 1 10 2 4 1 1 33 55	12 3 17 13 6 0 0 44 95
25 - 29 Total	.0108 .1015 .1520 .2025 .2530 Others	0 0 2 3 0 1 6	5 4 6 3 3 31 52	4 11 9 9 2 44 79
30 - 39 Total	.0108 .0809 .1015 .1520 .2025 .2530 .4045 .55 + Others	0 0 0 1 2 0 0 8 11	4 2 7 8 5 2 1 0 46 75	6 6 16 17 8 5 1 0 68 127
40 - 49	.0108 .0809 .1015 .1520 .2025 .2530 .3035	0 0 1 1 3 2	3 1 5 3 4 4	3 1 13 10 5 1

Age Groups		Drivers in Fatal	Drivers in Injury	Drivers in PDO	
BAC	BAC Results		Crashes	Crashes	
	.3540 .55 +	0 0	0 0	1 1	
	Others	0	32	31	
Total	Others	7	53	66	
50 - 59					
	.0108	0	1	5	
	.0809	0	1	1	
	.1015	2	5	13	
	.1520	0	4	9	
	.2025	1	2	8	
	.3540	0	1	0	
T-4-1	Others	3	27	31	
Total		6	41	67	
60 - 69		_			
	.0108	0	1	1	
	.0809	0	2	1	
	.1015 .1520	0	0	3	
	.1520 .2025	1	2 2	6 1	
	.2025	0 0	0	1	
	.2550	0	0	Ö	
	Others	1	11	13	
Total	Ctriore	2	18	26	
70 - 79					
10-13	.1015	0	1	1	
	.2025	1	Ö	Ö	
	.2530	0	1	Ō	
	Others	0	2	3	
Total		1	4	4	
80 +					
	.0108	0	0	2	
	.1015	0	1	0	
	Others	0	0	1	
Total		0	1	3	
UK		0	•	^	
	.55 +	0	0	0	
Total	Others	0 0	0 0	5 5	
Others		J	•	Ţ	
Others	Others	0	0	0	
Total	011010	ŏ	ŏ	Ŏ	
		43	334	516	

DRIVERS AGE 14 - 20

2014 FATAL CRASHES INVOLVING DRIVERS BETWEEN AGES 14 - 20 GENDER

Age	Male	Female	Total
14	1	0	1
14 15	0	2	2
16	2	1	3
17	1	1	2
18	1	0	1
19	2	2	4
20	1	1	2
Total	8	7	15

2014 INJURY CRASHES INVOLVING DRIVERS BETWEEN AGES 14 - 20 GENDER

Age	Male	Female Tot	
14	4	1	5
15	14	4	18
16	57	56	113
17	66	45	111
18	88	70	158
19	89	65	154
20	81	51	132
Total	399	292	691

2014 PDO CRASHES INVOLVING DRIVERS BETWEEN AGES 14 - 20 GENDER

Age	Male	Female	Total
14	2	2	4
15	32	22	54
16	237	193	430
17	265	219	484
18	268	184	452
19	232	209	441
20	283	154	437
Total	1319	983	2302

TRUCKS

TRUCK CRASHES

MEDIUM TRUCK (>10K - <26K) & HEAVY TRUCK (> 26K)

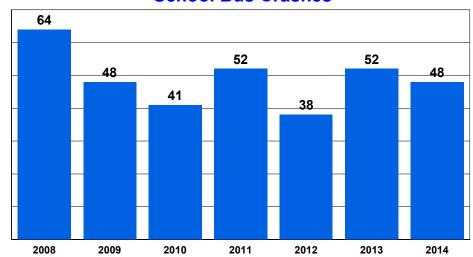
Year	Fatal Crashes	Total Fatalities	# Truck Driver's Killed	Injury Crashes	Total Injuries	# Truck Driver's Injured	PDO Crashes	Total Crashes
2010	19	27	7	257	356	121	857	1133
2011	26	28	8	294	407	162	1045	1365
2012	25	26	7	258	375	137	971	1254
2013	20	24	5	258	345	127	1091	1369
2014	28	39	5	314	467	172	1244	1586
Total	118	144	32	1381	1950	759	5208	6707

2014 TRUCK CRASHES MEDIUM TRUCK (>10K - <26K) & HEAVY TRUCK (> 26K) BY ROADWAY

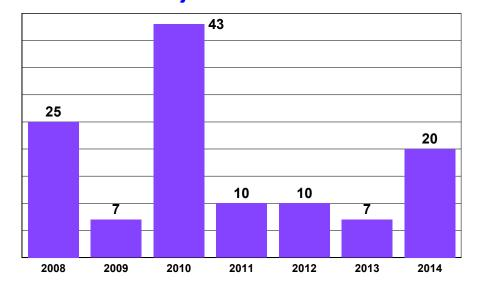
Roadway Type	Fatal Crashes	Injury Crashes	PDO Crashes	Total Crashes
Interstate	14	169	732	915
Primary	12	79	247	338
Secondary	1	17	36	54
City Street	1	11	91	103
County Road Rural	0	14	35	49
State Highway	0	2	6	8
M Route	0	18	75	93
BLM	0	0	1	1
Forest Service	0	0	1	1
Service Road	0	2	12	14
County Road Urban	0	2	8	10
Total	28	314	1244	1586

SCHOOL BUS 2014

School Bus Crashes



Number Injured in School Bus Crashes



2014 SCHOOL BUS INVOLVED CRASHES COUNTY / CRASH SEVERITY

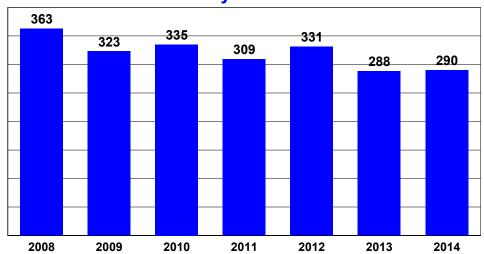
County	Fatal Crashes	Injury Crashes	PDO Crashes	Total Crashes
ALBANY	0	0	2	2
CAMPBELL	0	3	4	7
CARBON	0	0	2	2
FREMONT	0	1	1	2
JOHNSON	0	1	0	1
LARAMIE	0	0	6	6
LINCOLN	0	0	1	1
NATRONA	0	1	10	11
PARK	0	0	4	4
PLATTE	0	1	2	3
SWEETWATER	0	2	5	7
TETON	0	0	2	2
Total	0	9	39	48

2014 SCHOOL BUS INVOLVED CRASHES COLLISION TYPE / CRASH SEVERITY

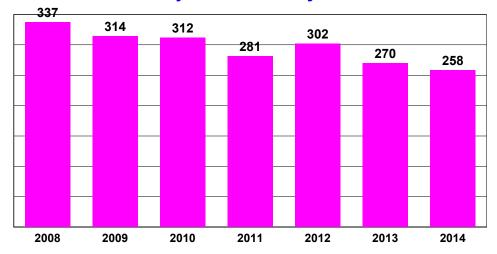
Collision Type	Fatal Crashes	Injury Crashes	PDO Crashes	Total Crashes
Motor Vehicle in Transport on Roadway	0	7	28	35
Other NON-Fixed Object	0	1	1	2
Overturn/Rollover	0	1	0	1
Parked Motor Vehicle	0	0	9	9
Work Zone/Maintenance Equipment	0	0	1	1
Total	0	9	39	48

MOTORCYCLES 2014

Motorcycle Crashes



Number Injured in Motorcycle Crashes



2014 MOTORCYCLE INVOLVED CRASHES COUNTY/CRASH SEVERITY

County	Fatal Crashes	Injury Crashes	PDO Crashes	Total Crashes
ALBANY	1	14	3	18
BIG HORN	1	2	0	3
CAMPBELL	0	24	4	28
CARBON	0	2	3	5
CONVERSE	0	6	0	6
CROOK	1	14	3	18
REMONT	0	6	6	12
SOSHEN	0	0	1	1
IOT SPRINGS	1	0	1	2
OHNSON	0	2	0	2
ARAMIE	5	34	5	44
INCOLN	1	3	1	5
IATRONA	1	30	14	45
IIOBRARA	0	3	0	3
ARK	0	20	1	21
LATTE	1	7	1	9
HERIDAN	0	11	1	12
SUBLETTE	1	1	1	3
WEETWATER	2	21	6	29
ETON	1	9	2	12
JINTA	0	3	0	3
VASHAKIE	0	3	0	3
VESTON	0	6	0	6
	16	221	53	290

2014 MOTORCYCLE INVOLVED CRASHES COLLISION TYPE/CRASH SEVERITY

Collision Type	Fatal Crashes	Injury Crashes	PDO Crashes	Total Crashes
Antelope	0	2	0	2
Concrete Traffic Barrier/Jersey Barrier	0	1	0	1
Deer	0	12	0	11
Delineator Post	1	5	1	7
Ditch	0	3	0	3
Earth Embankment/Berm	1	1	1	3
End of Drainage Pipe/Structure/Culvert	0	1	0	1
Fell/Jumped from a MV	0	2	0	2
Fence (including Post)	1	5	0	6
Guardrail Face	0	5	1	6
Motor Vehicle in Transport on Roadway	6	74	29	99
Other Domestic (Dog, Llama)	0	2	0	2
Other Fixed Object	1	1	0	2
Other NON-Fixed Object	0	1	0	1
Other Non-Collision (MC Loss of Control	6	109	11	123
Parked Motor Vehicle	0	2	7	9
Pedacycle	0	1	0	1
Raised Median or Curb	0	5	2	7
Rock, Boulder, Rock Slide	0	2	0	2
Traffic Sign Support	0	0	1	1
Trees/Shrubbery	0	1	0	1
	16	221	53	290

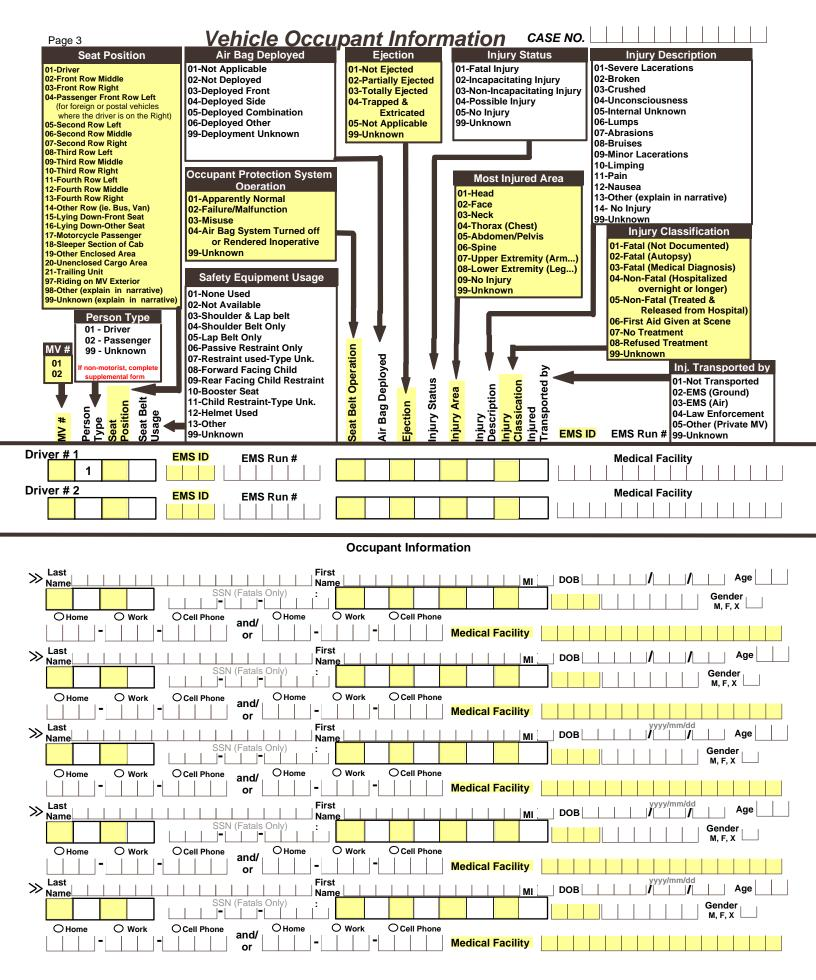
APPENDIX

	CASE NO.	
r	INVESTIGATOR'S TRAFFIC CRASH REPORT	

Wyoming

Mail completed form within 10 days to: Wyoming Department of Transportation
Crash Records
5300 Bishop Boulevard

		Cheyenne	e, WY 82009-3			T: (-	
Date of Crash (yyyy/mm/dd) Time (24 hr)	•	f Week	Police	Date: yyyy/ 2 0 /	mm/dd /	Time (24	∔ hr)
	Su()	Tu ○ We ○ Fr ○ Sa ○	Notified.	2 0 /			
	0	0 0	EMC				
Combined Total Damage greater than or equal to \$1,000 Hit & Run the Sce		oto/Video		2 0 / 2 0 /	/ 		
Yes No Yes No Yes No Yes No			Alliveu.		Hospital Arriva	I Time	
	Property Damage	# Vahiala(a)	# Driver(s)	# Person(s)	# non Motorists	# Injured	# Killed
Property Property Damage Yes No Yes No S	f known) 	# Vehicle(s)	# Driver(s)	# Ferson(s)		# Injured	# Killed
County In) Yes	GPS 4					
) No	Latitude	III			1 1 1	
City			gitude 1				o "
Crash occurred on: Highway/Street		Highway	м	ilepost Marke	CAT.	Highway LRS	S# DIR
		Highway Section #					
At/Related intersection: Highway/Stree	t	Intersec CAT.	tion LRS #		rred on ed Hwy i	t ves	r / Decr
				No C	Yes O	Incr C Unkn	Decr C
Feet or	Direction	nearest stree	et, highway,	ramp, bridge,	city, railroad	crossing, e	tc.
Intersection	OF						
If 'Othe	-CASE LETTERS	T NEATLY 4 5 6 2 ny field, describ	7 8 pe in narrati	ve			
mark if attached	SUPPLEMEN	ITAL REPO	RTS				
O If more than 2 vehicles are involved, O If more than 5 persons in a crash, co O Trucks or Commercial Motor Vehicles O If a non-motorist is involved, comples O If a bus is involved and carrying pass O If any drug tests are performed, comples O Previous report submitted	mplete form 'Su s complete forn te form 'Supple sengers, comple	ipplemental An 'Supplement mental Non-Mete form 'Supplemental Non-Mete form 'Supplemen	dditional V al Truck/C otorist' olemental I	/ehicle Occu :MV Informat	pant Inform ion'	ation'	
Investigating Agency							
01 - City PD 02 - Sheriff 04 - Forest Service 05 - Campus Police Badge # Officer Name & Rank	03 - BIA 06 - WHP 07 -	Other	Division (WHP only)	1			
		1 1 1 1 1	1 1 1	1 1 1 1	1 1 1	1 1 1 1	1 1
First	MI	Last			Report I	Rank Date (yyyy/m	nm/dd)
					2 0		
Signatu	re Highway Sa	ifety Use On	ly				
Proximity to Residence	1	al O PID (ID Hiah	way Distric	et 🗀	
1-Same Town 2-25 miles or less 3-25 miles Plus	_			Acc	urately Lo	cated]
Data Received:		Crash Ty		i <u>></u> \$1,000 ⋅ l < \$1,000 ⋅			
Date Received:	 Highwa	y System		। <u><</u>)11



Page 4 Vehi	cle (1) Information	
1st event Sequence	Motor Vehicle Unit Type	Vehicle Maneuver/Action
2nd event choose up to 4:	01 - Motor Vehicle in Transport	prior to crash
	02 - Parked Motor Vehicle	01 - Straight Ahead
3rd event Most Harmful Event	03 - Working Vehicle/Equipment	02 - Backing
4th event <u>choose 1</u>	HM Placard or Commercial Motor Vehicle	03 - Changing Lanes 04 - Overtaking/Passing
Non-Collision	01 - Yes 02 - No 99 - Unknown	05 - Turning Right
01 - Overturn/Rollover 02 - Fire/Explosion	if yes, complete CMV supplement	06 - Turning Left
03 - Immersion	Vehicle Owner	07 - Make U-Turn 08 - Leaving a Traffic Lane/Parking
04 - Jacknife	01 - Same as Driver 11 - County Law Enforce	Ment 00 Entering a Traffic Lane
05 - Cargo/Equipment Loss or Shift	02 - Other 12 - County Fire Departm 03 - Passenger 13 - County Other	10 - Slowing
06 - Equipment Failure 07 - Separation of Units	04 - Relative 14 - City Law Enforceme	nt 11 - Negotiating a Curve
08 - Ran Off the Road Right	05 - Rental Vehicle 15 - City Fire Department	
09 - Ran Off the Road Left	06 - Commercial 16 - City Other	14 - Driverless Motor Vehicle
10 - Cross Median or Centerline	07 - Occupant 17 - Government Other 08 - Vehicle Parked 18 - Ambulance/EMS	15 - Trafficway Maintenance
11 - Downhill Runaway 12 - Fell/Jumped from a MV	09 - Federal Law Enforcement 19 - WHP	16 - Other
13 - Thrown or Falling Object	10 - Federal Other 20 - State Law Enforc Ot	ner 99 - Unknown
14 - Avoiding an Object on Road	Vehicle Type	Road Surface Grade
15 - Avoiding an Animal on Road 16 - Carbon Monoxide (CO) Poisoning	01 - Passenger 14 - SUV	01 - Concrete 01 - Level
17 - Injuries by being thrown against part of vehicle	02 - Passenger Van 15 - Cargo Van	02 - Asphalt 02 - Hillcrest
18 - Other Non-Collision (MC Loss of Control)	03 - PU 16 - Motor Home 04 - School Bus 17 - Light Truck (10K or less)	03 - Gravel/Rock 03 - Uphill 04 - Dirt 04 - Downhill
	04 - School Bus	
Collision w/ Person, MV, or Non-Fixed Object	06 - Transit Bus 19 - Heavy Truck (>26K)	99 - Unknown 99 - Unknown
19 - Pedestrian 20 - Pedacycle	07 - Charter Bus 20 - Farm Equipment	Horizontal Alignment
21 - Railway Vehicle	08 - MC >150 cc 21 - Construction Vehicle 09 - Off Road MC 22 - MC <150 cc	01 - Straight 03 - Curve Left
22 - Motor Vehicle in Transport on Roadway	10 - Motorized Skateboard/Scter 23 - Moped	02 - Curve Right 99 - Unknown
23 - Motor Vehicle in Transport on OTHER Roadway	11 - Pedestrian Vehicle 24 - Snowmobile	Total No. Lanes
24 - Parked Motor Vehicle 25 - Struck by Falling, Shifting Cargo or Anything	12 - Low Speed Vehicle 25 - Segway 27 - MPV	51 55, 55 - Similari
Else Set in Motion by Motor Vehicle	13 - Other Vehicle 26 - ATV 99 - Unki	nown (exclude turn lanes)
26 - Other NON-Fixed Object	Non -Commercial Trailer Style	Traffic Control Working Properly
27 - Work Zone/Maintenance Equipment 28 - Work Zone Channeling Device	01 - No Trailer 07 - Horse/Stock Trailer	01 - Yes 02 - No 99 - Unknown
29 - Object Set in Motion by Another Vehicle	02 - Camping Trailer 08 - Motorcycle Trailer	01 - 1es 02 - 100 99 - Olikilowii
20 Cajest Co. III III Cilcii ay 7 III Cilii Cilcii	03 - Mobile Home 09 - Multiple Trailers	Traffic Control
<u>Animals</u>	04 - Utility Trailer 10 - Other (ie. Bicycle)	01 - None
	05 - Boat/Jet Ski Trailer 99 - Unknown 06 - Towed Vehicle	02 - Stop Sign
30 - Horse 31 - Cow		03 - Yield Sign 04 - Flashing Traffic Signal
32 - Pig	Underride/Override	05 - Do Not Enter Sign
33 - Sheep	01 - No Underride or Override 02 - Underride-Compartment Intrusion	06 - Traffic Signal
34 - Other Domestic (Dog, Llama,)	03 - Underride-No Compartment Intrusion	07 - Traffic Signal w/ Ped
35 - Elk 36 - Deer	04 - Underride-Compartment Intrusion Unkown	08 - Traffic Signal w/ Ped & Audible Signals 09 - Person (Officer/Flagger, Xing Guard, etc)
37 - Moose	05 - Override-Motor Vehicle in Transport 06 - Override-Other Motor Vehicle	10 - Pedestrian Crossing
38 - Antelope	99 - Unknown if Underride or Override	11 - No Passing Zone
39 - Buffalo	Emergency Vehicle Use	12 - Warning Signs
40- Other Wild	01 - Yes 02 - No 99 - Unknown	13 - Pavement Markings 14 - Traffic Barrels/Cones
Collision w/ Fixed Object	Emergency Equipment Activated	15 - Temporary Jersey Barrier
41 - Guardrail End	01 - Yes 02 - No 99 - Unknown	16 - School Bus Flashing Stop Lamps
42 - Guardrail Face	** *** *** ***	17 - School Zone Crossing 18 - RR Crossing Signal
43 - Impact Attenuator/Crash Cushion	Special Function of MV in Transport	19 - RR Crossing Signal & Gate
44 - Bridge Pier or Support 45 - Bridge Overhead Structure	01 - None 08 - MV used as School Bus	20 - RR Crossing Cross Buck Sign Only
46 - Bridge Rail	02 - Police 09 - MV used as Other Bus	21 - RR Crossing Cross Buck with Stop Sign
47 - Concrete Traffic Barrier/Jersey Barrier	03 - Ambulance/EMS 10 - Construction Equipment 11 - Farm Equipment	22 - RR Crossing Cross Buck with Yield Sign 23 - Other
48 - Other Traffic Barrier (Includes temporary)	05 - Military 12 - Taxi	99 - Unknown
49 - Utility Pole/Light Support 50 - Traffic Signal Support	06 - Snow Plow 13 - Train	Trafficway Description
51 - Traffic Sign Support	07 - Tow Truck 99 - Unknown	· · ·
52 - Overhead Traffic Sign	Contributing 1st choice	01 - Two-Way-Undivided 02 - Two-Way-Undivided w/ Continuous
53 - Sign Support Single Post 54 - Sign Support Multiple Post	Circumstance	Left Turn Lane
55 - Other Traffic Sign Support	01 - None 2nd choice	03 - Two-Way-Divided, No Barrier
56 - Barricade	02 - Brakes	04 - Two-Way-Divided, With Barrier
57 - Tree/Shrubbery	03 - Trailer Brakes 04 - Steering	05 - One Way 99 - Unknown
58 - Cut Slope 59 - Road Approach	04 - Steering 05 - Power Train	99 - Olikilowii
60 - Rock, Boulder, Rock Slide	06 - Suspension	Rumble Strips Present
61 - End of Drainage Pipe/Structure/Culvert	07 - Tires	01 - Yes 02 - No 99 - Unknown
62 - Building or Other Structure Wall	08 - Wheels 09 - Lights (Head, Signal or Tail)	
63 - Fence (Including Post) 64 - Raised Median or Curb	10 - Windows/Windshield	Rumble Strips Applicable
65 - Delineator Post	11 - Rain/Snow/Ice on Windshield	01 - Yes 02 - No 99 - Unknown
66 - Earth Embankment/Berm	12 - Tinted Windows	Rumble Strips
67 - Ditch	13 - Vehicle Cargo Blocking View 14 - Exhaust System	01 - None
68 - Snow Embankment 69 - Mail Box	15 - Oversized Load	02 - Centerline Rumble Strips
70 - Tunnel	16 - Defroster	03 - Median Shoulder Only
71 - Cattle Guard	17 - Mirrors	04 - Transverse Rumble Strips (Road Apprch)
72 - Other Fixed Object	18 - Wipers 19 - Truck Coupling/Trailer Hitch/Safety Chain	05 - Both Shoulders 06 - Both Centerline and Outside Shoulder
73 - Cable Barrier 99 - Unknown	20 - Stalled Vehicle 22 - Other	07 - Outside Shoulders Only
33 - Olikilowii	21 - Cruise Control 99 - Unknown	99 - Unknown

16 - Defroster

20 - Stalled Vehicle

21 - Cruise Control

19 - Truck Coupling/Trailer Hitch/Safety Chain

17 - Mirrors

18 - Wipers

70 - Tunnel

71 - Cattle Guard

73 - Cable Barrier

99 - Unknown

72 - Other Fixed Object

03 - Median Shoulder Only

07 - Outside Shoulders Only

05 - Both Shoulders

22 - Other

99 - Unknown 99 - Unknown

04 - Transverse Rumble Strips (Road Apprch)

06 - Both Centerline and Outside Shoulder

Driver Information

4	(choose up to 4)	1st choice	(choose up to 2		:e	choose up to 5	1st choice
		2nd choice	01 - Apparently Normal	2nd choi	ice	Od. Nove	2nd choice
_	01 - No Improper Driving	3rd choice	02 - Emotional (depres		74)	01 - None	3rd choice
	02 - Ran Off Road	4th choice	03 - ill (Sick)	sca, angry, disturbe	Ju)	02 - DWUI	ontoinor\
	03 - Failed to Yield ROW		04 - Fell Asleep, Fainte	ed		03 - Drinking - (i.e.,open c 04 - Exceeding Speed Lim	
	04 - Disregarded Traffic Sigr05 - Ran Red Light	18	05 - Fatigued	, u		05 - Speed too Fast	1 1 1
	06 - Disregarded Other Road	d Markina	06 - Under Influence of	Medication		06 - Following too Close	4th choice
	07 - Speeding	u warking	07 - Physical Disability			07 - Wrong Side of Road	5th choice
	08 - Drove too Fast for Cond	litions	08 - Suspected Drug U	Jse		08 - Improper or No Signa	
	09 - Improper Turn or No Sig		09 - Suspected Alcohol			09 - Improper Lane Use	
	10 - Improper Backing	griai	10 - Other			10 - Improper Turn	
	11 - Improper Passing		11 - Driver Inattention			11 - Improper Passing	
	12 - Improper Parking		99 - Unknown			12 - Improper Starting Out	i
	13 - Wrong Side/Wrong Way	I	Driver's Di	straction		13 - Failed to Grant ROW	
	14 - Following too Close		(choose			14 - Failed to Grant ROW	to MV
	15 - Failed to Keep Proper L	.ane	(0110030	one,		15 - Disregard Officer	
	16 - Erratic/Reckless/Carele		01 - Not Distracted			16 - Disregard Stop Light	
	17 - Avoiding an Object on F	Road	02 - Electronic Commu			17 - Disregard Stop Sign	
	18 - Avoiding Animal		03 - Other Electronic D			18 - Disregard Other	
	19 - Avoiding Non-Motorist		04 - Other Distraction I		er, pet)	19 - Improper Parking	
	20 - Avoiding MV		05 - Other Distraction C	Outside MV		20 - Reckless Driving	
	21 - Swerve Due to Wind/Sli		99 - Unknown			21 - Vehicular Homicide	
	22 - Over Corrected/Over St					22 - Driver's License Viola	ition
	23 - Evading Law Enforcement	ent				23 - Improper Backing	
	24 - Other Improper Action					24 - No Insurance	
	99 - Unknown					25 - Hit & Run	
	Suspect Alc	ohol Test	Suspect	Drug Test		26 - Registration Violation	
		Туре	Drugs	Type		27 - Failure to Use Seat B	elt
		No Test Performed	01 - Yes	01 - No Test Perfo	ormed	28 - Charges Pending	
		Test Refused	02 - No	02 - Test Refused		29 - Fed R & R Driver	
	99 - Unknown 03 - E		99 - Unknown	03 - Blood		30 - Fed R & R Vehicle	
	ol Test preformed other then 04 - S	Serum	1	04 - Serum		31 - Racing	
	hen form 902E will be 05 - E	Breath	If Drug Test preformed	05 - Urine		32 - Careless	-4:·\
required	with results at a later date. 06 - U	Jrine	then form 902E will be required with results at	06 - Other	I.	33 - Other (explain in narra	
	Alcohol 07 - 0		a later date.	99 - Unknown		DL Investigation	01 - Yes 02 - No
	Test Result 99 - L	Jnknown		I			
			_				99 - Unknown
							99 - Unknown
	Driver's Action	1st choice	Driver's Conditi		ce	Citations Issued	1st choice
<u> </u>		1st choice	(choose up to 2	2)		Citations Issued choose up to 5	1st choice
2	Driver's Action (choose up to 4)	1st choice 2nd choice	(choose up to 2 01 - Apparently Normal	2nd choi	ice	choose up to 5	1st choice
2	Driver's Action (choose up to 4) 01 - No Improper Driving	1st choice	(choose up to 2 01 - Apparently Normal 02 - Emotional (depres	2nd choi	ice	choose up to 5 01 - None	1st choice
2	Driver's Action (choose up to 4) 01 - No Improper Driving 02 - Ran Off Road	1st choice 2nd choice	(choose up to 2 01 - Apparently Normal 02 - Emotional (depres 03 - ill (Sick)	2nd choi sed, angry, disturbe	ice	choose up to 5 01 - None 02 - DWUI	1st choice 2nd choice
2	Driver's Action (choose up to 4) 01 - No Improper Driving 02 - Ran Off Road 03 - Failed to Yield ROW	1st choice 2nd choice 3rd choice 4th choice	(choose up to 2 01 - Apparently Normal 02 - Emotional (depres 03 - ill (Sick) 04 - Fell Asleep, Fainte	2nd choi sed, angry, disturbe	ice	choose up to 5 01 - None	1st choice 2nd choice 3rd choice ontainer)
2	Driver's Action (choose up to 4) 01 - No Improper Driving 02 - Ran Off Road 03 - Failed to Yield ROW 04 - Disregarded Traffic Sigr	1st choice 2nd choice 3rd choice 4th choice	(choose up to 2 01 - Apparently Normal 02 - Emotional (depress 03 - ill (Sick) 04 - Fell Asleep, Fainte 05 - Fatigued	2nd choi sed, angry, disturbe	ice	choose up to 5 01 - None 02 - DWUI 03 - Drinking - (i.e.,open c 04 - Exceeding Speed Lim	1st choice
2	Driver's Action (choose up to 4) 01 - No Improper Driving 02 - Ran Off Road 03 - Failed to Yield ROW 04 - Disregarded Traffic Sigr 05 - Ran Red Light	1st choice 2nd choice 4th choice	(choose up to 2 01 - Apparently Normal 02 - Emotional (depress 03 - ill (Sick) 04 - Fell Asleep, Fainte 05 - Fatigued 06 - Under Influence of	2nd choi sed, angry, disturbe	ice	choose up to 5 01 - None 02 - DWUI 03 - Drinking - (i.e.,open c	1st choice 2nd choice 3rd choice ontainer)
2	Driver's Action (choose up to 4) 01 - No Improper Driving 02 - Ran Off Road 03 - Failed to Yield ROW 04 - Disregarded Traffic Sign 05 - Ran Red Light 06 - Disregarded Other Road	1st choice 2nd choice 4th choice	(choose up to 2 01 - Apparently Normal 02 - Emotional (depress 03 - ill (Sick) 04 - Fell Asleep, Fainte 05 - Fatigued 06 - Under Influence of 07 - Physical Disability	2nd choi sed, angry, disturbe d Meds	ice	choose up to 5 01 - None 02 - DWUI 03 - Drinking - (i.e.,open c 04 - Exceeding Speed Lim 05 - Speed too Fast	1st choice
2	Driver's Action (choose up to 4) 01 - No Improper Driving 02 - Ran Off Road 03 - Failed to Yield ROW 04 - Disregarded Traffic Sigr 05 - Ran Red Light 06 - Disregarded Other Road 07 - Speeding	1st choice	(choose up to 2 01 - Apparently Normal 02 - Emotional (depress 03 - ill (Sick) 04 - Fell Asleep, Fainte 05 - Fatigued 06 - Under Influence of 07 - Physical Disability 08 - Suspected Drug U	2nd choi sed, angry, disturbe d Meds Jse	ice	choose up to 5 01 - None 02 - DWUI 03 - Drinking - (i.e.,open c 04 - Exceeding Speed Lim 05 - Speed too Fast 06 - Following too Close 07 - Wrong Side of Road 08 - Improper or No Signa	1st choice 2nd choice 3rd choice ontainer) nit 4th choice 5th choice
2	Driver's Action (choose up to 4) 01 - No Improper Driving 02 - Ran Off Road 03 - Failed to Yield ROW 04 - Disregarded Traffic Sign 05 - Ran Red Light 06 - Disregarded Other Road	1st choice 2nd choice 4th choice 2nd Marking	(choose up to 2 01 - Apparently Normal 02 - Emotional (depress 03 - ill (Sick) 04 - Fell Asleep, Fainte 05 - Fatigued 06 - Under Influence of 07 - Physical Disability 08 - Suspected Drug U 09 - Suspected Alcohol	2nd choi sed, angry, disturbe d Meds Jse	ice	choose up to 5 01 - None 02 - DWUI 03 - Drinking - (i.e.,open c 04 - Exceeding Speed Lim 05 - Speed too Fast 06 - Following too Close 07 - Wrong Side of Road 08 - Improper or No Signa 09 - Improper Lane Use	1st choice 2nd choice 3rd choice ontainer) nit 4th choice 5th choice
2	Driver's Action (choose up to 4) 01 - No Improper Driving 02 - Ran Off Road 03 - Failed to Yield ROW 04 - Disregarded Traffic Sigr 05 - Ran Red Light 06 - Disregarded Other Road 07 - Speeding 08 - Drove too Fast for Cond	1st choice 2nd choice 4th choice 2nd Marking	(choose up to 2 01 - Apparently Normal 02 - Emotional (depress 03 - ill (Sick) 04 - Fell Asleep, Fainte 05 - Fatigued 06 - Under Influence of 07 - Physical Disability 08 - Suspected Drug L 09 - Suspected Alcohol 10 - Other	2nd choi sed, angry, disturbe d Meds Jse	ice	choose up to 5 01 - None 02 - DWUI 03 - Drinking - (i.e.,open c 04 - Exceeding Speed Lim 05 - Speed too Fast 06 - Following too Close 07 - Wrong Side of Road 08 - Improper or No Signa 09 - Improper Lane Use 10 - Improper Turn	1st choice 2nd choice 3rd choice ontainer) nit 4th choice 5th choice
2	Driver's Action (choose up to 4) 01 - No Improper Driving 02 - Ran Off Road 03 - Failed to Yield ROW 04 - Disregarded Traffic Sigr 05 - Ran Red Light 06 - Disregarded Other Road 07 - Speeding 08 - Drove too Fast for Conc	1st choice 2nd choice 4th choice 2nd Marking	(choose up to 2 01 - Apparently Normal 02 - Emotional (depress 03 - ill (Sick) 04 - Fell Asleep, Fainte 05 - Fatigued 06 - Under Influence of 07 - Physical Disability 08 - Suspected Drug L 09 - Suspected Alcohol 10 - Other 11 - Driver Inattention	2nd choi sed, angry, disturbe d Meds Jse	ice	choose up to 5 01 - None 02 - DWUI 03 - Drinking - (i.e.,open c 04 - Exceeding Speed Lim 05 - Speed too Fast 06 - Following too Close 07 - Wrong Side of Road 08 - Improper or No Signa 09 - Improper Lane Use 10 - Improper Turn 11 - Improper Passing	1st choice 2nd choice 3rd choice ontainer) nit 4th choice 5th choice
2	Driver's Action (choose up to 4) 01 - No Improper Driving 02 - Ran Off Road 03 - Failed to Yield ROW 04 - Disregarded Traffic Sign 05 - Ran Red Light 06 - Disregarded Other Road 07 - Speeding 08 - Drove too Fast for Conc 09 - Improper Turn or No Sig 10 - Improper Backing 11 - Improper Passing 12 - Improper Parking	1st choice 2nd choice 4th choice 1ss d Marking ditions gnal	(choose up to 2 01 - Apparently Normal 02 - Emotional (depress 03 - ill (Sick) 04 - Fell Asleep, Fainte 05 - Fatigued 06 - Under Influence of 07 - Physical Disability 08 - Suspected Drug L 09 - Suspected Alcohol 10 - Other	2nd choi sed, angry, disturbe d Meds Jse	ice	choose up to 5 01 - None 02 - DWUI 03 - Drinking - (i.e.,open c 04 - Exceeding Speed Lim 05 - Speed too Fast 06 - Following too Close 07 - Wrong Side of Road 08 - Improper or No Signa 09 - Improper Lane Use 10 - Improper Turn 11 - Improper Passing 12 - Improper Starting Out	1st choice 2nd choice 3rd choice ontainer) nit 4th choice 5th choice
2	Driver's Action (choose up to 4) 01 - No Improper Driving 02 - Ran Off Road 03 - Failed to Yield ROW 04 - Disregarded Traffic Sign 05 - Ran Red Light 06 - Disregarded Other Road 07 - Speeding 08 - Drove too Fast for Conc 09 - Improper Turn or No Sig 10 - Improper Backing 11 - Improper Passing 12 - Improper Parking 13 - Wrong Side/Wrong Way	1st choice 2nd choice 4th choice 1ss d Marking ditions gnal	(choose up to 2 01 - Apparently Normal 02 - Emotional (depress 03 - ill (Sick) 04 - Fell Asleep, Fainte 05 - Fatigued 06 - Under Influence of 07 - Physical Disability 08 - Suspected Drug L 09 - Suspected Alcohol 10 - Other 11 - Driver Inattention	2nd choi sed, angry, disturbe d Meds Jse I Use	ice	choose up to 5 01 - None 02 - DWUI 03 - Drinking - (i.e.,open c 04 - Exceeding Speed Lim 05 - Speed too Fast 06 - Following too Close 07 - Wrong Side of Road 08 - Improper or No Signa 09 - Improper Lane Use 10 - Improper Turn 11 - Improper Passing 12 - Improper Starting Out 13 - Failed to Grant ROW	1st choice 2nd choice 3rd choice ontainer) nit 4th choice 5th choice I to Ped
2	Driver's Action (choose up to 4) 01 - No Improper Driving 02 - Ran Off Road 03 - Failed to Yield ROW 04 - Disregarded Traffic Sign 05 - Ran Red Light 06 - Disregarded Other Road 07 - Speeding 08 - Drove too Fast for Conc 09 - Improper Turn or No Sig 10 - Improper Backing 11 - Improper Passing 12 - Improper Parking 13 - Wrong Side/Wrong Way 14 - Following too Close	1st choice 2nd choice 4th choice 3rd choice 4th choice 3rd choice 3rd choice 3rd choice 3rd choice 3rd choice	(choose up to 2 01 - Apparently Normal 02 - Emotional (depress 03 - ill (Sick) 04 - Fell Asleep, Fainte 05 - Fatigued 06 - Under Influence of 07 - Physical Disability 08 - Suspected Drug U 09 - Suspected Alcohol 10 - Other 11 - Driver Inattention 99 - Unknown	2nd choi sed, angry, disturbe d Meds Jse I Use	ice	choose up to 5 01 - None 02 - DWUI 03 - Drinking - (i.e.,open c 04 - Exceeding Speed Lim 05 - Speed too Fast 06 - Following too Close 07 - Wrong Side of Road 08 - Improper or No Signa 09 - Improper Lane Use 10 - Improper Turn 11 - Improper Passing 12 - Improper Starting Out 13 - Failed to Grant ROW 14 - Failed to Grant ROW	1st choice 2nd choice 3rd choice ontainer) nit 4th choice 5th choice I to Ped
2	Driver's Action (choose up to 4) 01 - No Improper Driving 02 - Ran Off Road 03 - Failed to Yield ROW 04 - Disregarded Traffic Sign 05 - Ran Red Light 06 - Disregarded Other Road 07 - Speeding 08 - Drove too Fast for Conc 09 - Improper Turn or No Sig 10 - Improper Backing 11 - Improper Passing 12 - Improper Parking 13 - Wrong Side/Wrong Way 14 - Following too Close 15 - Failed to Keep Proper L	1st choice 2nd choice 3rd choice 4th choice 1st choice 1st choice 2st choice	(choose up to 2 01 - Apparently Normal 02 - Emotional (depress 03 - ill (Sick) 04 - Fell Asleep, Fainte 05 - Fatigued 06 - Under Influence of 07 - Physical Disability 08 - Suspected Drug U 09 - Suspected Alcohol 10 - Other 11 - Driver Inattention 99 - Unknown Driver's Discontinuation	2nd choi sed, angry, disturbe d Meds Jse I Use	ice	choose up to 5 01 - None 02 - DWUI 03 - Drinking - (i.e.,open c 04 - Exceeding Speed Lim 05 - Speed too Fast 06 - Following too Close 07 - Wrong Side of Road 08 - Improper or No Signa 09 - Improper Lane Use 10 - Improper Turn 11 - Improper Passing 12 - Improper Starting Out 13 - Failed to Grant ROW 14 - Failed to Grant ROW 15 - Disregard Officer	1st choice 2nd choice 3rd choice ontainer) nit 4th choice 5th choice I to Ped
2	Driver's Action (choose up to 4) 01 - No Improper Driving 02 - Ran Off Road 03 - Failed to Yield ROW 04 - Disregarded Traffic Sign 05 - Ran Red Light 06 - Disregarded Other Road 07 - Speeding 08 - Drove too Fast for Cond 09 - Improper Turn or No Sig 10 - Improper Backing 11 - Improper Passing 12 - Improper Parking 13 - Wrong Side/Wrong Way 14 - Following too Close 15 - Failed to Keep Proper L 16 - Erratic/Reckless/Carele	1st choice	(choose up to 2 01 - Apparently Normal 02 - Emotional (depress 03 - ill (Sick) 04 - Fell Asleep, Fainte 05 - Fatigued 06 - Under Influence of 07 - Physical Disability 08 - Suspected Drug L 09 - Suspected Alcohol 10 - Other 11 - Driver Inattention 99 - Unknown Driver's Dis (choose 01 - Not Distracted	2nd choinsed, angry, disturbed and Meds Use Use Straction and choinsed and choinsed angry, disturbed and choinsed angry, disturbed and choinsed angre and choinsed angre and choinsed angre and choinsed angre and choinsed and choinsed angre and choinsed and choinsed angre and choinsed and choinsed angre and choinsed and choin	ice	choose up to 5 01 - None 02 - DWUI 03 - Drinking - (i.e.,open c 04 - Exceeding Speed Lim 05 - Speed too Fast 06 - Following too Close 07 - Wrong Side of Road 08 - Improper or No Signa 09 - Improper Lane Use 10 - Improper Turn 11 - Improper Passing 12 - Improper Starting Out 13 - Failed to Grant ROW 14 - Failed to Grant ROW 15 - Disregard Officer 16 - Disregard Stop Light	1st choice 2nd choice 3rd choice ontainer) nit 4th choice 5th choice I to Ped
2	Driver's Action (choose up to 4) 01 - No Improper Driving 02 - Ran Off Road 03 - Failed to Yield ROW 04 - Disregarded Traffic Sign 05 - Ran Red Light 06 - Disregarded Other Road 07 - Speeding 08 - Drove too Fast for Cond 09 - Improper Turn or No Sig 10 - Improper Backing 11 - Improper Passing 12 - Improper Parking 13 - Wrong Side/Wrong Way 14 - Following too Close 15 - Failed to Keep Proper L 16 - Erratic/Reckless/Carele 17 - Avoiding an Object on F	1st choice	(choose up to 2 01 - Apparently Normal 02 - Emotional (depress 03 - ill (Sick) 04 - Fell Asleep, Fainte 05 - Fatigued 06 - Under Influence of 07 - Physical Disability 08 - Suspected Drug L 09 - Suspected Alcohol 10 - Other 11 - Driver Inattention 99 - Unknown Driver's Dis (choose 01 - Not Distracted 02 - Electronic Commu	2nd choinsed, angry, disturbed and Meds Use Use Straction cone)	ice du)	choose up to 5 01 - None 02 - DWUI 03 - Drinking - (i.e.,open c 04 - Exceeding Speed Lim 05 - Speed too Fast 06 - Following too Close 07 - Wrong Side of Road 08 - Improper or No Signa 09 - Improper Lane Use 10 - Improper Turn 11 - Improper Passing 12 - Improper Starting Out 13 - Failed to Grant ROW 14 - Failed to Grant ROW 15 - Disregard Officer 16 - Disregard Stop Light 17 - Disregard Stop Sign	1st choice 2nd choice 3rd choice ontainer) nit 4th choice 5th choice I to Ped
2	Driver's Action (choose up to 4) 01 - No Improper Driving 02 - Ran Off Road 03 - Failed to Yield ROW 04 - Disregarded Traffic Sigr 05 - Ran Red Light 06 - Disregarded Other Road 07 - Speeding 08 - Drove too Fast for Cond 09 - Improper Turn or No Sig 10 - Improper Backing 11 - Improper Passing 12 - Improper Passing 13 - Wrong Side/Wrong Way 14 - Following too Close 15 - Failed to Keep Proper L 16 - Erratic/Reckless/Carele 17 - Avoiding an Object on F 18 - Avoiding Animal	1st choice	(choose up to 2 01 - Apparently Normal 02 - Emotional (depress 03 - ill (Sick) 04 - Fell Asleep, Fainte 05 - Fatigued 06 - Under Influence of 07 - Physical Disability 08 - Suspected Drug L 09 - Suspected Alcohol 10 - Other 11 - Driver Inattention 99 - Unknown Driver's Dis (choose 01 - Not Distracted 02 - Electronic Commu 03 - Other Electronic D	2nd choinsed, angry, disturbed and Meds Use Straction cone) nication Device (celevice (palm, TV, co	ice ed)	choose up to 5 01 - None 02 - DWUI 03 - Drinking - (i.e.,open c 04 - Exceeding Speed Lim 05 - Speed too Fast 06 - Following too Close 07 - Wrong Side of Road 08 - Improper or No Signa 09 - Improper Lane Use 10 - Improper Turn 11 - Improper Passing 12 - Improper Starting Out 13 - Failed to Grant ROW 14 - Failed to Grant ROW 14 - Failed to Grant ROW 15 - Disregard Officer 16 - Disregard Stop Light 17 - Disregard Stop Sign 18 - Disregard Other	1st choice 2nd choice 3rd choice ontainer) nit 4th choice 5th choice I to Ped
2	Driver's Action (choose up to 4) 01 - No Improper Driving 02 - Ran Off Road 03 - Failed to Yield ROW 04 - Disregarded Traffic Sign 05 - Ran Red Light 06 - Disregarded Other Road 07 - Speeding 08 - Drove too Fast for Conc 09 - Improper Turn or No Sig 10 - Improper Backing 11 - Improper Passing 12 - Improper Parking 13 - Wrong Side/Wrong Way 14 - Following too Close 15 - Failed to Keep Proper L 16 - Erratic/Reckless/Carele 17 - Avoiding Animal 19 - Avoiding Non-Motorist	1st choice	(choose up to 2 01 - Apparently Normal 02 - Emotional (depress 03 - ill (Sick) 04 - Fell Asleep, Fainte 05 - Fatigued 06 - Under Influence of 07 - Physical Disability 08 - Suspected Drug L 09 - Suspected Alcohol 10 - Other 11 - Driver Inattention 99 - Unknown Driver's Dischoose 01 - Not Distracted 02 - Electronic Commu 03 - Other Electronic D 04 - Other Distraction In	2nd choinsed, angry, disturbed and Meds Use Use Straction aone) nication Device (celevice (palm, TV, conside MV (passenge)	ice ed)	choose up to 5 01 - None 02 - DWUI 03 - Drinking - (i.e.,open c 04 - Exceeding Speed Lim 05 - Speed too Fast 06 - Following too Close 07 - Wrong Side of Road 08 - Improper or No Signa 09 - Improper Lane Use 10 - Improper Turn 11 - Improper Passing 12 - Improper Starting Out 13 - Failed to Grant ROW 14 - Failed to Grant ROW 15 - Disregard Officer 16 - Disregard Stop Light 17 - Disregard Stop Sign 18 - Disregard Other 19 - Improper Parking	1st choice 2nd choice 3rd choice ontainer) nit 4th choice 5th choice I to Ped
2	Driver's Action (choose up to 4) 01 - No Improper Driving 02 - Ran Off Road 03 - Failed to Yield ROW 04 - Disregarded Traffic Sigr 05 - Ran Red Light 06 - Disregarded Other Road 07 - Speeding 08 - Drove too Fast for Conc 09 - Improper Turn or No Sig 10 - Improper Backing 11 - Improper Passing 12 - Improper Parking 13 - Wrong Side/Wrong Way 14 - Following too Close 15 - Failed to Keep Proper L 16 - Erratic/Reckless/Carele 17 - Avoiding an Object on F 18 - Avoiding Animal 19 - Avoiding MV	1st choice 2nd choice 4th choice 4th choice 2nd choice	(choose up to 2 01 - Apparently Normal 02 - Emotional (depress 03 - ill (Sick) 04 - Fell Asleep, Fainte 05 - Fatigued 06 - Under Influence of 07 - Physical Disability 08 - Suspected Drug L 09 - Suspected Alcohol 10 - Other 11 - Driver Inattention 99 - Unknown Driver's Dischoose 01 - Not Distracted 02 - Electronic Commu 03 - Other Electronic D 04 - Other Distraction In 05 - Other Distraction C	2nd choinsed, angry, disturbed and Meds Use Use Straction aone) nication Device (celevice (palm, TV, conside MV (passenge)	ice ed)	choose up to 5 01 - None 02 - DWUI 03 - Drinking - (i.e.,open of the content of	1st choice 2nd choice 3rd choice ontainer) nit 4th choice 5th choice I to Ped
2	Driver's Action (choose up to 4) 01 - No Improper Driving 02 - Ran Off Road 03 - Failed to Yield ROW 04 - Disregarded Traffic Sigr 05 - Ran Red Light 06 - Disregarded Other Road 07 - Speeding 08 - Drove too Fast for Conc 09 - Improper Turn or No Sig 10 - Improper Backing 11 - Improper Parking 12 - Improper Parking 13 - Wrong Side/Wrong Way 14 - Following too Close 15 - Failed to Keep Proper L 16 - Erratic/Reckless/Carele 17 - Avoiding an Object on F 18 - Avoiding Animal 19 - Avoiding MV 21 - Swerve Due to Wind/Sli	1st choice 2nd choice 4th choice 4th choice 2nd choice	(choose up to 2 01 - Apparently Normal 02 - Emotional (depress 03 - ill (Sick) 04 - Fell Asleep, Fainte 05 - Fatigued 06 - Under Influence of 07 - Physical Disability 08 - Suspected Drug L 09 - Suspected Alcohol 10 - Other 11 - Driver Inattention 99 - Unknown Driver's Dischoose 01 - Not Distracted 02 - Electronic Commu 03 - Other Electronic D 04 - Other Distraction In	2nd choinsed, angry, disturbed and Meds Use Use Straction aone) nication Device (celevice (palm, TV, conside MV (passenge)	ice ed)	choose up to 5 01 - None 02 - DWUI 03 - Drinking - (i.e.,open of the content of	1st choice 2nd choice 3rd choice ontainer) nit 4th choice 5th choice I to Ped to MV
2	Driver's Action (choose up to 4) 01 - No Improper Driving 02 - Ran Off Road 03 - Failed to Yield ROW 04 - Disregarded Traffic Sign 05 - Ran Red Light 06 - Disregarded Other Road 07 - Speeding 08 - Drove too Fast for Cond 09 - Improper Turn or No Sig 10 - Improper Passing 11 - Improper Passing 12 - Improper Parking 13 - Wrong Side/Wrong Way 14 - Following too Close 15 - Failed to Keep Proper L 16 - Erratic/Reckless/Carele 17 - Avoiding an Object on F 18 - Avoiding Animal 19 - Avoiding MV 21 - Swerve Due to Wind/Sli 22 - Over Corrected/Over St	1st choice 2nd choice 3rd choice 4th choice 1st choice 2nd choice 3rd choice 2nd	(choose up to 2 01 - Apparently Normal 02 - Emotional (depress 03 - ill (Sick) 04 - Fell Asleep, Fainte 05 - Fatigued 06 - Under Influence of 07 - Physical Disability 08 - Suspected Drug L 09 - Suspected Alcohol 10 - Other 11 - Driver Inattention 99 - Unknown Driver's Dischoose 01 - Not Distracted 02 - Electronic Commu 03 - Other Electronic D 04 - Other Distraction In 05 - Other Distraction C	2nd choinsed, angry, disturbed and Meds Use Use Straction aone) nication Device (celevice (palm, TV, conside MV (passenge)	ice ed)	choose up to 5 01 - None 02 - DWUI 03 - Drinking - (i.e.,open c 04 - Exceeding Speed Lim 05 - Speed too Fast 06 - Following too Close 07 - Wrong Side of Road 08 - Improper or No Signa 09 - Improper Lane Use 10 - Improper Turn 11 - Improper Passing 12 - Improper Starting Out 13 - Failed to Grant ROW 14 - Failed to Grant ROW 15 - Disregard Officer 16 - Disregard Stop Light 17 - Disregard Stop Sign 18 - Disregard Other 19 - Improper Parking 20 - Reckless Driving 21 - Vehicular Homicide 22 - Driver's License Viola	1st choice 2nd choice 3rd choice ontainer) nit 4th choice 5th choice I to Ped to MV
2	Driver's Action (choose up to 4) 01 - No Improper Driving 02 - Ran Off Road 03 - Failed to Yield ROW 04 - Disregarded Traffic Sign 05 - Ran Red Light 06 - Disregarded Other Road 07 - Speeding 08 - Drove too Fast for Cond 09 - Improper Turn or No Sig 10 - Improper Passing 11 - Improper Parking 12 - Improper Parking 13 - Wrong Side/Wrong Way 14 - Following too Close 15 - Failed to Keep Proper L 16 - Erratic/Reckless/Carele 17 - Avoiding an Object on F 18 - Avoiding Animal 19 - Avoiding MV 21 - Swerve Due to Wind/Sli 22 - Over Corrected/Over St 23 - Evading Law Enforceme	1st choice 2nd choice 3rd choice 4th choice 1st choice 2nd choice 3rd choice 2nd	(choose up to 2 01 - Apparently Normal 02 - Emotional (depress 03 - ill (Sick) 04 - Fell Asleep, Fainte 05 - Fatigued 06 - Under Influence of 07 - Physical Disability 08 - Suspected Drug L 09 - Suspected Alcohol 10 - Other 11 - Driver Inattention 99 - Unknown Driver's Dischoose 01 - Not Distracted 02 - Electronic Commu 03 - Other Electronic D 04 - Other Distraction In 05 - Other Distraction C	2nd choinsed, angry, disturbed and Meds Use Use Straction aone) nication Device (celevice (palm, TV, conside MV (passenge)	ice ed)	choose up to 5 01 - None 02 - DWUI 03 - Drinking - (i.e.,open c 04 - Exceeding Speed Lim 05 - Speed too Fast 06 - Following too Close 07 - Wrong Side of Road 08 - Improper or No Signa 09 - Improper Lane Use 10 - Improper Turn 11 - Improper Passing 12 - Improper Starting Out 13 - Failed to Grant ROW 14 - Failed to Grant ROW 15 - Disregard Officer 16 - Disregard Stop Light 17 - Disregard Stop Light 17 - Disregard Other 19 - Improper Parking 20 - Reckless Driving 21 - Vehicular Homicide 22 - Driver's License Viola 23 - Improper Backing	1st choice 2nd choice 3rd choice ontainer) nit 4th choice 5th choice I to Ped to MV
2	Driver's Action (choose up to 4) 01 - No Improper Driving 02 - Ran Off Road 03 - Failed to Yield ROW 04 - Disregarded Traffic Sign 05 - Ran Red Light 06 - Disregarded Other Road 07 - Speeding 08 - Drove too Fast for Cond 09 - Improper Turn or No Sig 10 - Improper Pasking 11 - Improper Parking 12 - Improper Parking 13 - Wrong Side/Wrong Way 14 - Following too Close 15 - Failed to Keep Proper L 16 - Erratic/Reckless/Carele 17 - Avoiding an Object on F 18 - Avoiding Animal 19 - Avoiding MV 21 - Swerve Due to Wind/Sli 22 - Over Corrected/Over St 23 - Evading Law Enforceme 24 - Other Improper Action	1st choice 2nd choice 3rd choice 4th choice 1st choice 2nd choice 3rd choice 2nd	(choose up to 2 01 - Apparently Normal 02 - Emotional (depress 03 - ill (Sick) 04 - Fell Asleep, Fainte 05 - Fatigued 06 - Under Influence of 07 - Physical Disability 08 - Suspected Drug L 09 - Suspected Alcohol 10 - Other 11 - Driver Inattention 99 - Unknown Driver's Dischoose 01 - Not Distracted 02 - Electronic Commu 03 - Other Electronic D 04 - Other Distraction In 05 - Other Distraction C	2nd choinsed, angry, disturbed and Meds Use Use Straction aone) nication Device (celevice (palm, TV, conside MV (passenge)	ice ed)	choose up to 5 01 - None 02 - DWUI 03 - Drinking - (i.e.,open c 04 - Exceeding Speed Lim 05 - Speed too Fast 06 - Following too Close 07 - Wrong Side of Road 08 - Improper or No Signa 09 - Improper Lane Use 10 - Improper Turn 11 - Improper Passing 12 - Improper Starting Out 13 - Failed to Grant ROW 14 - Failed to Grant ROW 15 - Disregard Officer 16 - Disregard Stop Light 17 - Disregard Stop Light 17 - Disregard Other 19 - Improper Parking 20 - Reckless Driving 21 - Vehicular Homicide 22 - Driver's License Viola 23 - Improper Backing 24 - No Insurance	1st choice 2nd choice 3rd choice ontainer) nit 4th choice 5th choice I to Ped to MV
2	Driver's Action (choose up to 4) 01 - No Improper Driving 02 - Ran Off Road 03 - Failed to Yield ROW 04 - Disregarded Traffic Sign 05 - Ran Red Light 06 - Disregarded Other Road 07 - Speeding 08 - Drove too Fast for Cond 09 - Improper Turn or No Sig 10 - Improper Passing 11 - Improper Parking 13 - Wrong Side/Wrong Way 14 - Following too Close 15 - Failed to Keep Proper L 16 - Erratic/Reckless/Carele 17 - Avoiding an Object on F 18 - Avoiding Animal 19 - Avoiding MV 21 - Swerve Due to Wind/Sli 22 - Over Corrected/Over St 23 - Evading Law Enforceme 24 - Other Improper Action 99 - Unknown	1st choice 2nd choice 3rd choice 4th choice 1 2 2 2 2 2 2 2 2	(choose up to 2 01 - Apparently Normal 02 - Emotional (depress 03 - ill (Sick) 04 - Fell Asleep, Fainte 05 - Fatigued 06 - Under Influence of 07 - Physical Disability 08 - Suspected Drug L 09 - Suspected Alcohol 10 - Other 11 - Driver Inattention 99 - Unknown Priver's Disconnected 02 - Electronic Commu 03 - Other Distraction In 05 - Other Distraction C 99 - Unknown	2nd choinsed, angry, disturbed and Meds Use Straction e one) nication Device (celevice (palm, TV, conside MV (passenge) Dutside MV	ice ed)	choose up to 5 01 - None 02 - DWUI 03 - Drinking - (i.e.,open c 04 - Exceeding Speed Lim 05 - Speed too Fast 06 - Following too Close 07 - Wrong Side of Road 08 - Improper or No Signa 09 - Improper Lane Use 10 - Improper Turn 11 - Improper Passing 12 - Improper Starting Out 13 - Failed to Grant ROW 14 - Failed to Grant ROW 15 - Disregard Officer 16 - Disregard Stop Light 17 - Disregard Stop Light 17 - Disregard Other 19 - Improper Parking 20 - Reckless Drivving 21 - Vehicular Homicide 22 - Driver's License Viola 23 - Improper Backing 24 - No Insurance 25 - Hit & Run	1st choice 2nd choice 3rd choice ontainer) iit 4th choice 5th choice I to Ped to MV
2	Driver's Action (choose up to 4) 01 - No Improper Driving 02 - Ran Off Road 03 - Failed to Yield ROW 04 - Disregarded Traffic Sign 05 - Ran Red Light 06 - Disregarded Other Road 07 - Speeding 08 - Drove too Fast for Cond 09 - Improper Turn or No Sig 10 - Improper Backing 11 - Improper Parsing 12 - Improper Parking 13 - Wrong Side/Wrong Way 14 - Following too Close 15 - Failed to Keep Proper L 16 - Erratic/Reckless/Carele 17 - Avoiding an Object on F 18 - Avoiding Animal 19 - Avoiding MV 20 - Avoiding MV 21 - Swerve Due to Wind/Sli 22 - Over Corrected/Over St 23 - Evading Law Enforceme 24 - Other Improper Action 99 - Unknown Suspect Aleghan	1st choice 2nd choice 3rd choice 4th choice as d Marking ditions gnal	(choose up to 2 01 - Apparently Normal 02 - Emotional (depress 03 - ill (Sick) 04 - Fell Asleep, Fainte 05 - Fatigued 06 - Under Influence of 07 - Physical Disability 08 - Suspected Drug U 09 - Suspected Alcohol 10 - Other 11 - Driver Inattention 99 - Unknown Driver's Distracted 02 - Electronic Commu 03 - Other Distraction In 05 - Other Distraction O 99 - Unknown	2nd choinsed, angry, disturbed and Meds Use Straction e one) Inication Device (celevice (palm, TV, conside MV (passenge Dutside MV) Drug Test	ice ed)	choose up to 5 01 - None 02 - DWUI 03 - Drinking - (i.e.,open c 04 - Exceeding Speed Lim 05 - Speed too Fast 06 - Following too Close 07 - Wrong Side of Road 08 - Improper or No Signa 09 - Improper Lane Use 10 - Improper Turn 11 - Improper Passing 12 - Improper Starting Out 13 - Failed to Grant ROW 14 - Failed to Grant ROW 15 - Disregard Officer 16 - Disregard Stop Light 17 - Disregard Stop Light 17 - Disregard Other 19 - Improper Parking 20 - Reckless Driving 21 - Vehicular Homicide 22 - Driver's License Viola 23 - Improper Backing 24 - No Insurance 25 - Hit & Run 26 - Registration Violation	1st choice 2nd choice 3rd choice ontainer) nit 4th choice 5th choice I to Ped to MV
2	Driver's Action (choose up to 4) 01 - No Improper Driving 02 - Ran Off Road 03 - Failed to Yield ROW 04 - Disregarded Traffic Sign 05 - Ran Red Light 06 - Disregarded Other Road 07 - Speeding 08 - Drove too Fast for Cond 09 - Improper Turn or No Sig 10 - Improper Passing 11 - Improper Parking 12 - Improper Parking 13 - Wrong Side/Wrong Way 14 - Following too Close 15 - Failed to Keep Proper L 16 - Erratic/Reckless/Carele 17 - Avoiding an Object on F 18 - Avoiding Animal 19 - Avoiding MV 20 - Avoiding MV 21 - Swerve Due to Wind/Sli 22 - Over Corrected/Over St 23 - Evading Law Enforceme 24 - Other Improper Action 99 - Unknown Suspect Alcohol	1st choice 2nd choice 3rd choice 4th choice 1st choice 2nd choice 3rd choice 2nd	(choose up to 2 01 - Apparently Normal 02 - Emotional (depress 03 - ill (Sick) 04 - Fell Asleep, Fainte 05 - Fatigued 06 - Under Influence of 07 - Physical Disability 08 - Suspected Drug L 09 - Suspected Alcohol 10 - Other 11 - Driver Inattention 99 - Unknown Priver's Discense 01 - Not Distracted 02 - Electronic Commu 03 - Other Electronic D 04 - Other Distraction II 05 - Other Distraction O 99 - Unknown	2nd choi sed, angry, disturbed ad Meds Use Use straction e one) nication Device (celevice (palm, TV, conside MV (passenge) Outside MV	ice	choose up to 5 01 - None 02 - DWUI 03 - Drinking - (i.e.,open c 04 - Exceeding Speed Lim 05 - Speed too Fast 06 - Following too Close 07 - Wrong Side of Road 08 - Improper or No Signa 09 - Improper Lane Use 10 - Improper Turn 11 - Improper Passing 12 - Improper Starting Out 13 - Failed to Grant ROW 14 - Failed to Grant ROW 15 - Disregard Officer 16 - Disregard Stop Light 17 - Disregard Stop Light 17 - Disregard Other 19 - Improper Parking 20 - Reckless Driving 21 - Vehicular Homicide 22 - Driver's License Viola 23 - Improper Backing 24 - No Insurance 25 - Hit & Run 26 - Registration Violation 27 - Failure to Use Seat B	1st choice 2nd choice 3rd choice ontainer) nit 4th choice 5th choice I to Ped to MV
2	Driver's Action (choose up to 4) 01 - No Improper Driving 02 - Ran Off Road 03 - Failed to Yield ROW 04 - Disregarded Traffic Sign 05 - Ran Red Light 06 - Disregarded Other Road 07 - Speeding 08 - Drove too Fast for Cond 09 - Improper Turn or No Sig 10 - Improper Passing 11 - Improper Passing 12 - Improper Parking 13 - Wrong Side/Wrong Way 14 - Following too Close 15 - Failed to Keep Proper L 16 - Erratic/Reckless/Carele 17 - Avoiding an Object on F 18 - Avoiding Animal 19 - Avoiding MV 21 - Swerve Due to Wind/Sli 22 - Over Corrected/Over St 23 - Evading Law Enforceme 24 - Other Improper Action 99 - Unknown Suspect Alcohol 01 - Yes	1st choice 2nd choice 3rd choice 4th choice 1st choice 2nd choice 3rd choice 2nd	(choose up to 2 01 - Apparently Normal 02 - Emotional (depress 03 - ill (Sick) 04 - Fell Asleep, Fainte 05 - Fatigued 06 - Under Influence of 07 - Physical Disability 08 - Suspected Drug L 09 - Suspected Alcohol 10 - Other 11 - Driver Inattention 99 - Unknown Driver's Distracted 02 - Electronic Commu 03 - Other Electronic D 04 - Other Distraction In 05 - Other Distraction O 99 - Unknown	2nd choised, angry, disturbed and Meds Jose Juse Juse Juse Juse Juse Juse Juse Ju	II, pager) mputer) er, pet)	choose up to 5 01 - None 02 - DWUI 03 - Drinking - (i.e.,open c 04 - Exceeding Speed Lim 05 - Speed too Fast 06 - Following too Close 07 - Wrong Side of Road 08 - Improper or No Signa 09 - Improper Lane Use 10 - Improper Turn 11 - Improper Passing 12 - Improper Starting Out 13 - Failed to Grant ROW 14 - Failed to Grant ROW 14 - Failed to Grant ROW 15 - Disregard Officer 16 - Disregard Stop Light 17 - Disregard Stop Light 17 - Disregard Other 19 - Improper Parking 20 - Reckless Driving 21 - Vehicular Homicide 22 - Driver's License Viola 23 - Improper Backing 24 - No Insurance 25 - Hit & Run 26 - Registration Violation 27 - Failure to Use Seat B 28 - Charges Pending	1st choice 2nd choice 3rd choice ontainer) nit 4th choice 5th choice I to Ped to MV
2	Driver's Action (choose up to 4) 01 - No Improper Driving 02 - Ran Off Road 03 - Failed to Yield ROW 04 - Disregarded Traffic Sign 05 - Ran Red Light 06 - Disregarded Other Road 07 - Speeding 08 - Drove too Fast for Cond 09 - Improper Turn or No Sig 10 - Improper Backing 11 - Improper Passing 12 - Improper Parking 13 - Wrong Side/Wrong Way 14 - Following too Close 15 - Failed to Keep Proper L 16 - Erratic/Reckless/Carele 17 - Avoiding an Object on F 18 - Avoiding Non-Motorist 20 - Avoiding MV 21 - Swerve Due to Wind/Sli 22 - Over Corrected/Over St 23 - Evading Law Enforceme 24 - Other Improper Action 99 - Unknown Suspect Alcohol 01 - Yes 02 - No	1st choice 2nd choice 3rd choice 4th choice 1st choice 2nd c	(choose up to 2 01 - Apparently Normal 02 - Emotional (depress 03 - ill (Sick) 04 - Fell Asleep, Fainte 05 - Fatigued 06 - Under Influence of 07 - Physical Disability 08 - Suspected Drug L 09 - Suspected Alcohol 10 - Other 11 - Driver Inattention 99 - Unknown Driver's Dischoose 01 - Not Distracted 02 - Electronic Commu 03 - Other Electronic D 04 - Other Distraction In 05 - Other Distraction O 99 - Unknown	2nd choised, angry, disturbed and Meds Jose Juse Juse Juse Juse Juse Juse Juse Ju	II, pager) mputer) er, pet)	choose up to 5 01 - None 02 - DWUI 03 - Drinking - (i.e.,open c 04 - Exceeding Speed Lim 05 - Speed too Fast 06 - Following too Close 07 - Wrong Side of Road 08 - Improper or No Signa 09 - Improper Lane Use 10 - Improper Turn 11 - Improper Passing 12 - Improper Starting Out 13 - Failed to Grant ROW 14 - Failed to Grant ROW 14 - Failed to Grant ROW 15 - Disregard Officer 16 - Disregard Stop Light 17 - Disregard Stop Light 17 - Disregard Stop Sign 18 - Disregard Other 19 - Improper Parking 20 - Reckless Driving 21 - Vehicular Homicide 22 - Driver's License Viola 23 - Improper Backing 24 - No Insurance 25 - Hit & Run 26 - Registration Violation 27 - Failure to Use Seat B 28 - Charges Pending 29 - Fed R & R Driver	1st choice 2nd choice 3rd choice ontainer) nit 4th choice 5th choice I to Ped to MV
2	Driver's Action (choose up to 4) 01 - No Improper Driving 02 - Ran Off Road 03 - Failed to Yield ROW 04 - Disregarded Traffic Sign 05 - Ran Red Light 06 - Disregarded Other Road 07 - Speeding 08 - Drove too Fast for Cond 09 - Improper Turn or No Sig 10 - Improper Backing 11 - Improper Passing 12 - Improper Parking 13 - Wrong Side/Wrong Way 14 - Following too Close 15 - Failed to Keep Proper L 16 - Erratic/Reckless/Carele 17 - Avoiding an Object on F 18 - Avoiding Animal 19 - Avoiding MV 21 - Swerve Due to Wind/Sli 22 - Over Corrected/Over St 23 - Evading Law Enforceme 24 - Other Improper Action 99 - Unknown Suspect Alcohol 01 - Yes 02 - No 99 - Unknown 03 - E	1st choice 2nd choice 3rd choice 4th choice 1st choice 2nd choice 4th choice 2nd	(choose up to 2 01 - Apparently Normal 02 - Emotional (depress 03 - ill (Sick) 04 - Fell Asleep, Fainte 05 - Fatigued 06 - Under Influence of 07 - Physical Disability 08 - Suspected Drug L 09 - Suspected Alcohol 10 - Other 11 - Driver Inattention 99 - Unknown Driver's Distracted 02 - Electronic Commu 03 - Other Electronic D 04 - Other Distraction In 05 - Other Distraction O 99 - Unknown	2nd choised, angry, disturbed and Meds Use Use Straction one) Inication Device (celevice (palm, TV, conside MV (passenge) Dutside MV Drug Test Type 01 - No Test Perform of the Construction of the Const	II, pager) mputer) er, pet)	choose up to 5 01 - None 02 - DWUI 03 - Drinking - (i.e.,open c 04 - Exceeding Speed Lim 05 - Speed too Fast 06 - Following too Close 07 - Wrong Side of Road 08 - Improper or No Signa 09 - Improper Lane Use 10 - Improper Turn 11 - Improper Passing 12 - Improper Starting Out 13 - Failed to Grant ROW 14 - Failed to Grant ROW 14 - Failed to Grant ROW 15 - Disregard Officer 16 - Disregard Stop Light 17 - Disregard Stop Light 17 - Disregard Other 19 - Improper Parking 20 - Reckless Driving 21 - Vehicular Homicide 22 - Driver's License Viola 23 - Improper Backing 24 - No Insurance 25 - Hit & Run 26 - Registration Violation 27 - Failure to Use Seat B 28 - Charges Pending	1st choice 2nd choice 3rd choice ontainer) nit 4th choice 5th choice I to Ped to MV
2	Driver's Action (choose up to 4) 01 - No Improper Driving 02 - Ran Off Road 03 - Failed to Yield ROW 04 - Disregarded Traffic Sign 05 - Ran Red Light 06 - Disregarded Other Road 07 - Speeding 08 - Drove too Fast for Cond 09 - Improper Turn or No Sig 10 - Improper Backing 11 - Improper Passing 12 - Improper Parking 13 - Wrong Side/Wrong Way 14 - Following too Close 15 - Failed to Keep Proper L 16 - Erratic/Reckless/Carele 17 - Avoiding an Object on F 18 - Avoiding Animal 19 - Avoiding MV 21 - Swerve Due to Wind/Sli 22 - Over Corrected/Over St 23 - Evading Law Enforceme 24 - Other Improper Action 99 - Unknown Suspect Alcohol 01 - Yes 02 - No 99 - Unknown I Test preformed other then 03 - Evader State Process Carelle	1st choice 2nd choice 3rd choice 4th choice 1st choice 2nd choice 4th choice 2nd	(choose up to 2 01 - Apparently Normal 02 - Emotional (depress 03 - ill (Sick) 04 - Fell Asleep, Fainte 05 - Fatigued 06 - Under Influence of 07 - Physical Disability 08 - Suspected Drug L 09 - Suspected Alcohol 10 - Other 11 - Driver Inattention 99 - Unknown Driver's Distracted 02 - Electronic Commu 03 - Other Electronic D 04 - Other Distraction In 05 - Other Distraction O 99 - Unknown Suspect Drugs 01 - Yes 02 - No 99 - Unknown If Drug Test preformed	2nd choid seed, angry, disturbed and Meds Jose Juse Juse Juse Straction St	II, pager) mputer) er, pet)	choose up to 5 01 - None 02 - DWUI 03 - Drinking - (i.e.,open c 04 - Exceeding Speed Lim 05 - Speed too Fast 06 - Following too Close 07 - Wrong Side of Road 08 - Improper or No Signa 09 - Improper Lane Use 10 - Improper Passing 12 - Improper Starting Out 13 - Failed to Grant ROW 14 - Failed to Grant ROW 15 - Disregard Officer 16 - Disregard Stop Light 17 - Disregard Stop Light 17 - Disregard Other 19 - Improper Parking 20 - Reckless Driving 21 - Vehicular Homicide 22 - Driver's License Viola 23 - Improper Backing 24 - No Insurance 25 - Hit & Run 26 - Registration Violation 27 - Failure to Use Seat B 28 - Charges Pending 29 - Fed R & R Driver 30 - Fed R & R Vehicle	1st choice 2nd choice 3rd choice ontainer) nit 4th choice 5th choice I to Ped to MV
2	Driver's Action (choose up to 4) 01 - No Improper Driving 02 - Ran Off Road 03 - Failed to Yield ROW 04 - Disregarded Traffic Sigr 05 - Ran Red Light 06 - Disregarded Other Road 07 - Speeding 08 - Drove too Fast for Cond 09 - Improper Turn or No Sig 10 - Improper Backing 11 - Improper Passing 12 - Improper Passing 13 - Wrong Side/Wrong Way 14 - Following too Close 15 - Failed to Keep Proper L 16 - Erratic/Reckless/Carele 17 - Avoiding an Object on F 18 - Avoiding Animal 19 - Avoiding MV 21 - Swerve Due to Wind/Sli 22 - Over Corrected/Over St 23 - Evading Law Enforceme 24 - Other Improper Action 99 - Unknown Suspect Alcohol 01 - Yes 02 - No 99 - Unknown 01 Test preformed other then len form 902E will be with results at a later date. 05 - E	1st choice 2nd choice 3rd choice 4th choice 1 2 2 2 2 2 2 2 2	(choose up to 2 01 - Apparently Normal 02 - Emotional (depress 03 - ill (Sick) 04 - Fell Asleep, Fainte 05 - Fatigued 06 - Under Influence of 07 - Physical Disability 08 - Suspected Drug L 09 - Suspected Alcohol 10 - Other 11 - Driver Inattention 99 - Unknown Driver's Discense 01 - Not Distracted 02 - Electronic Commu 03 - Other Electronic D 04 - Other Distraction II 05 - Other Distraction O 99 - Unknown Suspect Drugs 01 - Yes 02 - No 99 - Unknown If Drug Test preformed then form 902E will be	2nd choi sed, angry, disturbed d Meds Use Use Straction cone) nication Device (cel evice (palm, TV, co nside MV (passenge Dutside MV Drug Test Type 01 - No Test Perfor 02 - Test Refused 03 - Blood 04 - Serum 05 - Urine	II, pager) mputer) er, pet)	choose up to 5 01 - None 02 - DWUI 03 - Drinking - (i.e.,open of the content of	1st choice 2nd choice 3rd choice ontainer) nit 4th choice 5th choice I to Ped to MV
2	Driver's Action (choose up to 4) 01 - No Improper Driving 02 - Ran Off Road 03 - Failed to Yield ROW 04 - Disregarded Traffic Sign 05 - Ran Red Light 06 - Disregarded Other Road 07 - Speeding 08 - Drove too Fast for Cond 09 - Improper Turn or No Sig 10 - Improper Passing 11 - Improper Passing 12 - Improper Parking 13 - Wrong Side/Wrong Way 14 - Following too Close 15 - Failed to Keep Proper L 16 - Erratic/Reckless/Carele 17 - Avoiding an Object on F 18 - Avoiding Animal 19 - Avoiding MV 21 - Swerve Due to Wind/Sli 22 - Over Corrected/Over St 23 - Evading Law Enforceme 24 - Other Improper Action 99 - Unknown Suspect Alcohol 01 - Yes 02 - No 99 - Unknown 01 - Test preformed other then 10 - Test preformed other then 11 - Test preformed other then 12 - Test preformed other then 13 - Test preformed other then 14 - Test preformed other then 15 - Test preformed other then 16 - Test preformed other then 17 - Test preformed other then 18 - Test preformed other then 19 - Test preformed	1st choice 2nd choice 3rd choice 4th choice 1st choice 2nd c	(choose up to 2 01 - Apparently Normal 02 - Emotional (depress 03 - ill (Sick) 04 - Fell Asleep, Fainte 05 - Fatigued 06 - Under Influence of 07 - Physical Disability 08 - Suspected Drug L 09 - Suspected Alcohol 10 - Other 11 - Driver Inattention 99 - Unknown Driver's Dis (choose 01 - Not Distracted 02 - Electronic Commu 03 - Other Electronic D 04 - Other Distraction D 04 - Other Distraction C 99 - Unknown Suspect Drugs 01 - Yes 02 - No 99 - Unknown If Drug Test preformed then form 902E will be required with results at	2nd choi sed, angry, disturbed d Meds Jse I Use straction one) nication Device (cel evice (palm, TV, co nside MV (passenge outside MV Drug Test Type 01 - No Test Perfo 02 - Test Refused 03 - Blood 04 - Serum 05 - Urine 06 - Other	II, pager) mputer) er, pet)	choose up to 5 01 - None 02 - DWUI 03 - Drinking - (i.e.,open c 04 - Exceeding Speed Lim 05 - Speed too Fast 06 - Following too Close 07 - Wrong Side of Road 08 - Improper or No Signa 09 - Improper Lane Use 10 - Improper Turn 11 - Improper Passing 12 - Improper Starting Out 13 - Failed to Grant ROW 14 - Failed to Grant ROW 14 - Failed to Grant ROW 15 - Disregard Officer 16 - Disregard Stop Light 17 - Disregard Stop Light 17 - Disregard Other 19 - Improper Parking 20 - Reckless Driving 21 - Vehicular Homicide 22 - Driver's License Viola 23 - Improper Backing 24 - No Insurance 25 - Hit & Run 26 - Registration Violation 27 - Failure to Use Seat B 28 - Charges Pending 29 - Fed R & R Driver 30 - Fed R & R Vehicle 31 - Racing 32 - Careless 33 - Other (explain in name	1st choice 2nd choice 3rd choice ontainer) nit 4th choice 5th choice to Ped to MV ative) 01 - Yes
If Alcohi Breath to required	Driver's Action (choose up to 4) 01 - No Improper Driving 02 - Ran Off Road 03 - Failed to Yield ROW 04 - Disregarded Traffic Sign 05 - Ran Red Light 06 - Disregarded Other Road 07 - Speeding 08 - Drove too Fast for Cond 09 - Improper Turn or No Sig 10 - Improper Passing 11 - Improper Passing 12 - Improper Parking 13 - Wrong Side/Wrong Way 14 - Following too Close 15 - Failed to Keep Proper L 16 - Erratic/Reckless/Carele 17 - Avoiding an Object on F 18 - Avoiding Animal 19 - Avoiding Non-Motorist 20 - Avoiding MV 21 - Swerve Due to Wind/Sli 22 - Over Corrected/Over St 23 - Evading Law Enforceme 24 - Other Improper Action 99 - Unknown Suspect Alcohol 01 - Yes 02 - No 99 - Unknown Test preformed other then nen form 902E will be with results at a later date. Alcohol	1st choice 2nd choice 3rd choice 4th choice 1st choice 2nd c	(choose up to 2 01 - Apparently Normal 02 - Emotional (depress 03 - ill (Sick) 04 - Fell Asleep, Fainte 05 - Fatigued 06 - Under Influence of 07 - Physical Disability 08 - Suspected Drug L 09 - Suspected Alcohol 10 - Other 11 - Driver Inattention 99 - Unknown Driver's Discense 01 - Not Distracted 02 - Electronic Commu 03 - Other Electronic D 04 - Other Distraction II 05 - Other Distraction O 99 - Unknown Suspect Drugs 01 - Yes 02 - No 99 - Unknown If Drug Test preformed then form 902E will be	2nd choi sed, angry, disturbed d Meds Use Use Straction cone) nication Device (cel evice (palm, TV, co nside MV (passenge Dutside MV Drug Test Type 01 - No Test Perfor 02 - Test Refused 03 - Blood 04 - Serum 05 - Urine	II, pager) mputer) er, pet)	choose up to 5 01 - None 02 - DWUI 03 - Drinking - (i.e.,open c 04 - Exceeding Speed Lim 05 - Speed too Fast 06 - Following too Close 07 - Wrong Side of Road 08 - Improper or No Signa 09 - Improper Lane Use 10 - Improper Turn 11 - Improper Starting Out 13 - Failed to Grant ROW 14 - Failed to Grant ROW 15 - Disregard Officer 16 - Disregard Stop Light 17 - Disregard Stop Light 17 - Disregard Other 19 - Improper Parking 20 - Reckless Driving 21 - Vehicular Homicide 22 - Driver's License Viola 23 - Improper Backing 24 - No Insurance 25 - Hit & Run 26 - Registration Violation 27 - Failure to Use Seat B 28 - Charges Pending 29 - Fed R & R Driver 30 - Fed R & R Vehicle 31 - Racing 32 - Careless	1st choice 2nd choice 3rd choice ontainer) nit 4th choice 5th choice I to Ped to MV

73 - Cable Barrier

99 -Unknown

Base Information

Road Weather FIRST HARMFUL EVENT **Location of FHE** 1st choice Lighting 01 - Clear 01 - Dry 01 - Davlight 2nd choice 2nd choice 01 - On Roadway 02 - Raining 02 - Wet Non - Collision: 02 - Darkness Unlighted 02 - Off Roadway 03 - Snowing 03 - Ice/Frost 01 - Overturn/Rollover 03 - Darkness Lighted 03 - Shoulder 04 - Fog 02 - Fire/Explosion 04 - Snow 04 - Dawn 04 - Median 05 - Blowing Dust/Sand/Dirt 05 - Mud/Dirt/Gravel 03 - Immersion 05 - On OTHER Roadway 05 - Dusk 06 - Severe Wind Only 06 - Slush 04 - Jacknife 06 - Other 06 - Outside of ROW 07 - Blizzard 07 - Oil/Fuel 05 - Cargo/Equipment Loss or Shift 99 - Unknown 07 - Gore 08 - Sleet/Hail/Freezing Rain 08 - Sand on Dry Pavement 12 - Fell/Jumped from a motor vehicle 08 - Separator **School Bus** 09 - Blowing Snow 10 - Cloudy,Overcast 09 - Sand on Icy Road 13 - Thrown or Falling Object 09 - In Parking Lane/Zone Related 16 - Carbon Monoxide (CO) Poisoning 10 - Water standing/Running 10 - Tunnel 11 - Smoke 17 - Injuries by being thrown against part of 11 - Other 01 - No 11 - Bridge the vehicle 12 - Other 99 - Unknown 02 - Yes, Directly Involved 12 - Port of Entry 18 - Other Non-Collision (Motorcycle Loss of 99 - Unknown 03 - Yes, Indirectly 13 - Rest Area Control) Involved 99 - Unknown **Road Circumstance Environmental Circumstance** 1st choice 1st choice Collision w/ Person, MV, or Non-Fixed choose up to 3 choose up to 3 Object: 2nd choice 2nd choice 01 - Weather Conditions 3rd choice 3rd choice 19 - Pedestrian 02 - Road Surface Condition 02 - Visual Obstruction Buildings 20 - Pedacycle 03 - Debris, loose material on the surface 03 - Visual Obstruction Other Vehicle 21 - Railway Vehicle 04 - Ruts, Holes, Bumps 04 - Visual Obstruction Vegetation 22 - Motor Vehicle in Transport on Roadway 05 - Work Zone/Construction Zone 05 - Visual Obstruction Hillcrest 23 - Motor Vehicle on OTHER Roadway 06 - Worn or Polished Surface 06 - Visual Obstruction Embankment-Snow, Rock,etc 24 - Parked Motor Vehicle 07 - Obstruction in Roadway 07 - Other Physical Obstruction 08 - Traffic Control Device Missing 26 - Other NON-Fixed Object 08 - Glare (Sun or Headlight) 27 - Work Zone/Maintenance Equipment 09 - Traffic Control Device Inoperative 09 - Animals in Roadway 28 - Work Zone Channeling Device 10 - Traffic Control Device Obscured 10 - Other 29 - Object Set in Motion by Another Vehicle 11 - Shoulders (None, Low, Soft, High) 11 - None 12 - Non- Highway Work 99 - Unknown 13 - Reduced Road Width 14 - Lane Markings Missing or Faded Animals: 15 - Obstructed by a Previous Crash 30 - Horse 99 - Unknown 31 - Cow 32 - Pig **Work Zone Related Relation to Junction** 33 - Sheen Non-Interstate 34 - Other Domestic (Dog, Llama, etc) **Interstate** 01 - Yes 02 - No 99 - Unknown 01 - Non-Junction 12 - Thru Roadway 35 - Elk **Work Zone Workers Present** 02 - Intersection 13 - Intersection 36 - Deer 14 - Intersection Related 03 - Intersection Related 37 - Moose Work Zone Location 04 - Driveway Related 15 - Ramp 38 - Antelope 01 - Before the First Warning Sign 05 - Entrance/Exit Ramp 16 - Other Parts (Gore) 39 - Buffalo 06 - Railway Grade Crossing 40 - Other Wild (Bear, Coyote, Eagle) 02 - Advance Warning Area 99 - Unknown Interchange 03 - Transition Area 07 - Crossover Related 04 - Activity Area 08 - Business Entrance Collision w/ Fixed Object 05 - Termination Area 09 - Alley 10 - Other Non-Interchange (ie. Bike, Snowmobile Trail, School Xing) 99 - Unknown 41 - Guardrail End 99 - Unknown (describe in narrative) Type of Work Zone 42 - Guardrail Face 43 - Impact Attenuator/Crash Cushion 01 - Lane Closure Type of Intersection 44 - Bridge Pier or Support 02 - Lane Shift or Crossover 45 - Bridge Overhead Structure 03 - Work on Shoulder/Median 01 - Not an Intersection 06 - Intersection as part 46 - Bridge Rail 04 - Intermittent or Moving Work 02 - Four (4) -Way Intersection of an Interchange 47 - Concrete Traffic Barrier/Jersey Barrier 03 - T Intersection 05 - Other 07 - Roundabout 48 - Other Traffic Barrier (Includes temporary) 99 - Unknown 04 - Y Intersection 99 - Unknown 49 - Utility Pole/Light Support 05 - Five (5) Point or more Manner of Collision 50 - Traffic Signal Support *see diagram right 51 - Traffic Sign Support 52 - Overhead Traffic Sign 01 - Rear End (Front to Rear) 53 - Sign Support Single Post 02 - Head On (Front to Front) 54 - Sign Support Multiple Post 03 - Angle Same Direction (Front to Side) 55 - Other Traffic Sign Support 04 - Angle (Front-to-Side), Opposing Direction 56 - Barricade 05 - Angle Right 57 - Tree/Shrubbery (Front to Side, includes Broadside) 06 - Angle Direction not Specified 58 - Cut Slope 59 - Road Approach 07 - Sideswipe Same Direction (Passing) 08 - Sideswipe Opposite Direction (Meeting) 60 - Rock, Boulder, Rock Slide 09 - Rear to Side (Normally Backing) 10 - Rear to Rear (Normally Backing) 61 - End of Drainage Pipe/Structure/Culvert 05 62 - Building or Other Structure Wall Rear to Front (Normally Backing) 63 - Fence (Including Post) 12 - Not a Collision w/2 Vehicles in Transport 64 - Raised Median or Curb 65 - Delineator Post 13 - Other 66 - Earth Embankment/Berm 99 - Unknown 67 - Ditch **Direction of Force** 68 - Snow Embankment 69 - Mail Box 01 - Opposing (Opposite Direction within 15 70 - Tunnel 71 - Cattle Guard degrees) 02 - Angle (force exceeds 15 degrees) 03 - Same (same direction within 15 degrees) 72 - Fixed Object Other

04 - Meeting (glancing collision from opposite

05 - Passing (glancing collision from same

direction)

direction)

99 - Unknown

Manner of Collision CLARIFICATION

- 01 Rear End (Front-to-Rear)
- 02 Head-on (Front-to-Front)
- 03 Angle (Front-to-Side), Same Direction
- 04 Angle (Front-to-Side), Opposing Direction
- 05 Angle (Front-to-Side), Right Angle/Broadside

age 8						1 1		1 1	1 1		1 1		1 1			 	- 			1 1
																		_	_	
_																				_
																		Indic	cate North	
_																				
_																				
_																				
_																				_
_																				_
	1				1					ı		1								
1 1 1		1 1 1		1 1		1 1		1 1	1 1		1 1	_	1 1		ı	<u> </u>	<u> </u>	1 1 1		1 1
1st	irst Name	1 1	1 1		МІ	Las	t Name	• 	1 1	1 1	1 1	1 1	1 1	1						
treet Numbe	er Street	Name							City:								_	State:	Zip Co	ode
) Home	O Work	O Cell F	Phone	and/	O Ho	me	0 v	Vork	O Cell	l Phone										
				or																
2nd	irst Name				MI	Las	t Name	• 												
Home 2nd fitreet Number	er Street	Name					 		City:					_				State:	Zip Co	ode
		1 1 1	1 1						ᆛᆛ											
Home	Work	Cell P	hone	and/	_ , но	me	\circ		Cel	l Phone										
	Work rst Name	Cell F	Phone	and/ or		-		-	Cel	I Phone										
3rd Fi	rst Name		Phone	and/ or		-				I Phone								State:	Zip Co	ode
	rst Name			or 		Las			City:									State:	Zip Co	ode

